MONTHLY EM&A REPORT

The Jockey Club CPS Limited

Central Police Station Conservation and Revitalisation Project:

Twenty-seventh Monthly EM&A

Report

(1 January to 31 January 2014)

Issue Date: February 2014

Environmental Resources Management

16/F

DCH Commercial Centre 25 Westlands Road Quarry Bay, Hong Kong Telephone: (852) 2271 3000 Facsimile: (852) 2723 5660 E-mail: post.hk@erm.com http://www.erm.com

MONTHLY EM&A REPORT

The Jockey Club CPS Limited

Central Police Station Conservation and Revitalisation Project:

Twenty-seventh Monthly EM&A Report

(From 1 January to 31 January 2014)

Issue Date: February 2014

Reference 0095646

For and on behalf of			
ERM-Hong	Kong, Limited		
Approved	by: Frank Wan		
Signed:	Warder A.J.		
Position:	Partner		
Certified by	y:		
	vironmental Team Leader – Winnie Ko)		
Date:	12 February 2014		

This report has been prepared by ERM-Hong Kong, Limited with all reasonable skill, care and diligence within the terms of the Contract with the client, incorporating our General Terms and Conditions of Business and taking account of the resources devoted to it by agreement with the client.

We disclaim any responsibility to the client and others in respect of any matters outside the scope of the above.

This report is confidential to the client and we accept no responsibility of whatsoever nature to third parties to whom this report, or any part thereof, is made known. Any such party relies on the report at their own risk.



Our ref.

阿特金斯 **ATKINS**

香港九龍尖沙咀海港城 九倉電訊中心十三樓 13/F Wharf T&T Centre Harbour City Tsim Sha Tsui Kowloon Hong Kong

Telephone (852) 2972 1000

Facsimile (852) 2890 6343

info.hk@atkinsglobal.com www.atkinsglobal.com

0095646_let_Atkins_20140214 Monthly EM&A Report No.27.doc Your ref. 5121189/OC058/SO

17 February 2014 Date:

By Email and Post

ERM-Hong Kong Limited, 16/F DCH Commercial Centre, 25 Westlands Road, Quarry Bay, Hong Kong

Attn: Ms Winnie Ko

Dear Winnie,

Central Police Station Conservation and Revitalization Project Verification of Monthly EM&A Report No.27

We refer to your letter dated 14 February 2014 regarding the Monthly EM&A Report No.27. Atkins China Ltd. verifies, in the capacity of Independent Environmental Checker, that the report, in principle, conforms the requirements provided in Condition 3.4 of the Environmental Permit (EP-408/2011/B).

Yours sincerely, For Atkins China Ltd.

Sharifah Or

Independent Environmental Checker

HKJC - Mr. Kenneth Lee C.C.

Rocco Design Architect - Mr. Charles Kung

By Email By Email

CONTENTS

1	INTRODUCTION	1			
1.1	PURPOSE OF THE REPORT	1			
1.2	STRUCTURE OF THE REPORT	1			
2	PROJECT INFORMATION	3			
2.1	BACKGROUND	3			
2.2	SITE DESCRIPTION	3			
2.3	CONSTRUCTION ACTIVITIES	3			
2.4	PROJECT ORGANISATION	4			
2.5	STATUS OF ENVIRONMENTAL APPROVAL DOCUMENTS	4			
3	ENVIRONMENTAL MONITORING REQUIREMENTS	7			
3.1	Noise Monitoring	7			
3.1.1	Monitoring Location	7			
3.1.2	Monitoring Parameters, Frequency and Programme	7			
3.1.3	Monitoring Equipment and Methodology	7			
3.1.4	Event / Action Plan	8			
3.1.5	Mitigation Measures	8			
3.2	CULTURAL HERITAGE	8			
3.2.1	Vibration Monitoring	8			
3.2.2	Mitigation Measures				
3.3	LANDSCAPE AND VISUAL MONITORING	10			
3.3.1	Mitigation Measures	10			
3.4	ENVIRONMENTAL REQUIREMENTS IN CONTRACT DOCUMENTS	10			
4	IMPLEMENTATION STATUS ON ENVIRONMENTAL PROTECTION REQUIREMENTS	11			
5	MONITORING RESULTS	12			
5.1	Noise	12			
5.2	CULTURAL HERITAGE	12			
5.3	LANDSCAPE AND VISUAL	14			
5.4	WASTE MANAGEMENT	14			
6	ENVIRONMENTAL SITE INSPECTION	16			
7	ENVIRONMENTAL NON-CONFORMANCE	17			
7.1	SUMMARY OF MONITORING EXCEEDANCE	17			
7.2	SUMMARY OF ENQUIRY	17			
7.3	SUMMARY OF ENVIRONMENTAL NON-COMPLIANCE	17			
7.4	SUMMARY OF ENVIRONMENTAL COMPLAINT	17			
7.5	SUMMARY OF ENVIRONMENTAL SUMMONS AND SUCCESSFUL PROSECUTION	17			

8	FUTURE I	KEY ISSUES	19
8.1	KEY ISSUES	S FOR THE COMING MONTH	19
8.2	Monitori	ING SCHEDULE FOR THE NEXT MONTH	19
8.3	CONSTRUCTION PROGRAMME FOR THE NEXT MONTH		
9	CONCLUS	SIONS	20
	LIST OF T	CABLES	
	Table 2.1	Summary of Construction Activities Undertaken from 1 Januar to 31 January 2014	y
	Table 2.2	Summary of Environmental Licensing, Notification and Permis Status	t
	Table 3.1	Construction Phase Noise Monitoring Station	
	Table 3.2	Noise Monitoring Equipment	
	Table 3.3	Action and Limit Levels for Construction Noise Monitoring	
	Table 3.4	Alert, Alarm and Action (AAA) Levels for Vibration Monitorin	ıg
	Table 3.5	Event and Action Plan for Vibration Monitoring	
	Table 4.1	Status of Required Submissions	
	Table 5.1	Findings of Monthly Tree Inspection in the Reporting Period	
	Table 5.2	Quantities of Waste Generated from the Project	
	Table 8.1	Construction Works to be Undertaken in the Coming One Month	
	LIST OF A	NNEXES	
	Annex A	Locations of Works Areas and the Surroundings	
	Annex A1	Project Location	
	Annex A2	Declared Monuments within the Project Site	
	Annex A3	Site Layout Plan marked with Works	
	Annex B	Project Organization Chart and Contact Detail	
	Annex C	Locations of Noise Monitoring Stations and Noise Sensitive Receivers	
	Annex D	Monitoring Schedule of the Reporting Month and the Next Month	
	Annex E	Calibration Reports for Calibrators and Sound Level Meters	
	Annex F	Event /Action Plans for Noise	
	Annex G	Summary of Implementation Status	
	Annex H	Noise Monitoring Results	
	Annex I	Construction Programme for the Project	

Annex J	Tree Inspection Reports
Annex K	Environmental Complaint, Environmental Summons and Prosecution Log
Annex L	Records of Vibration Monitoring for Trial Piling and Pipe / Bored Piling Works
Annex M	Records of Vibration Monitoring for Other Construction Works

EXECUTIVE SUMMARY

The construction works of **Central Police Station Conservation and Revitalisation Project** commenced on 24 October 2011. This is the twenty-seventh monthly Environmental Monitoring and Audit (EM&A) report presenting the EM&A works carried out during the period from 1 January to 31 January 2014 in accordance with the EM&A Manual.

Summary of Construction Works undertaken during Reporting Period

The major construction works undertaken during the reporting period include:

- Structural addition and alteration works at Block 3, Block 4, Block 6, Block
 7, Block 9, Block 11, Block 12, Block 14, Block 15, Block 17 and Block 19;
- Roof tiling replacement works at Block 2, Block 3, Block 4, Block 9 and Block 10;
- Demolition works at Block 3, Block 12, Block 14 and Block 15;
- New structure construction at Block 14;
- Underpinning works at Block 3, Block 9 and Block 19;
- E&M opening at Block 1;
- Revetment wall strengthening of R806;
- Basement construction at Parade Ground;
- Timber doors and windows repair works at Block 1, Block 2, Block 3, Block
 4, Block 8, Block 9, Block 10, Block 13, Block 14 and Block 17;
- E&M installation at Block 1;
- External and lateral support work at Old Bailey Wing and Arbuthnot Wing;
- Removal of non-structural infill wall at Block 3 and Block 14;
- Façade cleaning at Block 1, Block 6, Block 7 and Block 10;
- Façade repair at Block 1, Block 6 and Block 7;
- Structural timber floor repair at Block 3, Block 6 and Block 7;
- Balcony repair at Block 1, Block 6 and Block 7;
- Salvage of R54;
- Excavation of pottinger ramp;
- Arbuthnot Road utilities diversion work;
- Drainage works at Block 17; and
- Channel planking work at Block 12.

Environmental Monitoring and Audit Progress

A summary of the monitoring activities in this reporting period is listed below:

Construction noise monitoring during normal weekdays at each monitoring station
 Joint environmental site inspection
 Heritage site inspections
 Landscape & visual monitoring
 Tree inspection
 Vibration monitoring for piling works
 Vibration monitoring for other construction works
 Teach manufacture and times
 Times

Noise

5 sets of 30-minute construction noise measurements were carried out at each of the monitoring stations (NM2 and NM6) during normal weekdays of the reporting period. No exceedance of Limit Level of construction noise was recorded during the reporting period. The Action Level of noise (complaint received) was triggered during the reporting period and investigations were carried out.

Cultural Heritage

Vibration monitoring carried out for the trial piling and piling works during the reporting period are listed below:

- 24 vibration monitoring measurements for the basement construction at Parade Ground;
- 24 vibration monitoring measurements at Block 8;
- 24 vibration monitoring measurements at Old Bailey Wing (Block 50);
- 24 vibration monitoring measurements at Block 51; and
- 24 vibration monitoring measurements at Block 17.

Vibration monitoring carried out for other construction works during the reporting period are listed below:

- 24 vibration monitoring measurements for the structural addition and alteration works at Block 1;
- 24 vibration monitoring measurements for the structural addition and alteration works at Block 14.
- 24 vibration monitoring measurements for the structural addition and alteration works at Block 11.

No exceedance of the Alert, Alarm and Action Levels was recorded during the reporting period.

Heritage site audits were conducted on 2, 3, 6, 7, 8, 9, 10, 13, 14, 15, 16, 17, 20, 21, 22, 23, 24 and 28 January 2014 by the Heritage Checker during the reporting period. Major observations and recommendations during the site inspections were listed below:

2 January 2014

 Request for inspection for timber window frames in Block 1 was made but it was not yet ready for inspection.

6, 16 and 17 January 2014

 It was observed that hacking off of plasterwork for concealed conduits was being carried out without any protections to the Character Defining Elements (CDEs).

13 January 2014

• Installation of window frames at Block 3 was not in accordance with contract documents. The Contractor was notified to follow up.

17 January 2014

• It was observed that the new shutters and windows were fitted with open joints. The Contractor was notified to follow up.

23 January 2014

 Damages to doors in Block 1 first floor was observed due to lack of protection. The Contractor was notified to follow up.

The Contractor was urged to follow-up the necessary rectification based on the inspection findings.

The follow-up actions recommended in the heritage site audits from the last reporting period (December 2013) have generally been implemented.

Landscape & Visual

Landscape and visual monitoring has commenced since October 2011 on a monthly basis. Tree inspection was conducted on 2 January 2014 by the arborist during the reporting period. It is recommended from the arborist to add mulch to the planters of all retained trees and to add a small cordon zone to Tree-6, Tree-7, Tree-8 and Tree-9. The Contractor was also recommended to keep close monitoring of sap flow from Tree-9.

Waste Management

Wastes generated from this Project include inert construction and demolition (C&D) materials and non-inert C&D materials. A total of 3813.53 tonnes of inert C&D materials were generated during the reporting period. 97.87

tonnes of non-inert C&D materials comprising general refuse were generated and disposed of at the SENT Landfill. 11,880 kg of metal was produced and sent to recyclers for recycling. No plastic waste or paper/cardboard packaging was generated during the reporting period. No chemical waste was produced during the reporting period.

Environmental Site Inspection

A joint environmental site inspection was carried out by the representatives of the Contractor, the IEC and the ET on 16 January 2014. There was no major observation or recommendation during the site audit.

Environmental Exceedance/Non-conformance/Compliant/Summons and Prosecution

No exceedance of Limit Level of construction noise was recorded at designated monitoring stations during the reporting period. Two exceedances of Action Level of noise (complaint received) were recorded during the reporting period.

No exceedance of the Alert, Alarm and Action Levels of vibration was recorded during the reporting period.

No enquiry was received during the reporting period.

No non-compliance event was recorded during the reporting period.

Two complaints were received during the reporting period.

No summons/prosecution was received during the reporting period.

Future Key Issues

Works to be undertaken in the next month include:

- Structural addition and alteration works at Block 2, Block 3, Block 4, Block 11, Block 12, Block 14, Block 15 and Block 19;
- Roof tiles replacement works at Block 2, Block 3, Block 4, Block 9 and Block 10;
- Demolition works to Block 3, Block 4, Block 9, Block 10, Block 13, Block 15;
- Underpinning works of Block 3, Block 9 and Block 19;
- Basement construction at Parade Ground;
- Timber doors and windows repair works at Block 1, Block 2, Block 3, Block 4, Block 6, Block 7, Block 8, Block 9, Block 14 and Block 17;
- E&M installation at Block 1;
- External and lateral support work at Old Bailey Wing and Arbuthnot Wing; and
- Arbuthnot Wing pile cap construction.



1 INTRODUCTION

ERM-Hong Kong, Limited (ERM) was appointed by the Jockey Club CPS Limited (the CPS Ltd) as the Environmental Team (ET) to undertake the Environmental Monitoring and Audit (EM&A) programme for the **Central Police Station Conservation and Revitalisation Project** (the Project).

1.1 Purpose of the Report

This is the twenty-seventh EM&A report which summarises the impact monitoring results and audit findings for the EM&A programme during the reporting period from 1 January to 31 January 2014.

1.2 STRUCTURE OF THE REPORT

The structure of the report is as follows:

Section 1: **Introduction**

details the scope and structure of the report.

Section 2: **Project Information**

summarises background and scope of the Project, site description, project organization and contact details, construction programme, the construction works undertaken and the status of Environmental Permit(s)/License(s) during the reporting period.

Section 3: Environmental Monitoring Requirements

summarises the monitoring parameters, monitoring programmes, monitoring methodologies, monitoring frequency, monitoring locations, Action and Limit Levels, Event/Action Plans, environmental mitigation measures as recommended in the EIA report and relevant environmental requirements.

Section 4: **Implementation Status on Environmental Protection Requirements**

summarises the implementation of environmental protection measures during the reporting period.

Section 5: **Monitoring Results**

summarises the monitoring results obtained in the reporting period.

Section 6: Environmental Site Inspection

summarises the audit findings of the site inspections undertaken within the reporting period.

Section 7: Environmental Non-conformance

summarises any monitoring exceedance, environmental complaints and environmental summons within the reporting period.

Section 8: Future Key Issues

summarises the impact forecast and monitoring schedule for the next reporting month.

Section 9: Conclusions

2 PROJECT INFORMATION

2.1 BACKGROUND

The Chief Executive (CE)'s 2007-2008 Policy Address highlighted revitalisation as the guiding principle of heritage conservation and the Project was one of the specific proposals put forward by the CE in the same Policy Address. At the meeting of the Executive Council (ExCo) on 15 July 2008, the ExCo advised and the CE ordered that Government should enter into a partnership with the Hong Kong Jockey Club (HKJC) in the form of an agreement (or agreements) to take forward the conservation and revitalisation of the CPS project based on various guiding parameters. The Project is now being undertaken in partnership with the Development Bureau of the HKSAR Government. The HKJC has taken on board the decision at the ExCo meeting and further investigated the design and implementation of the Project. The Project is now implemented by the Jockey Club CPS Limited.

2.2 SITE DESCRIPTION

The location of the Project Site is shown in *Annex A1*. The Site is bounded by Hollywood Road to the north, Arbuthnot Road to the east, Chancery Lane to the south and Old Bailey Street to the west.

The Site comprises three Declared Monuments designated under the *Antiquities and Monuments Ordinance* in 1995. They are:

- Central Police Station;
- Former Central Magistracy; and
- Victoria Prison Compound.

They are collectively named the Central Police Station (CPS). *Annex A2* shows the location of the Declared Monuments within CPS and the buildings within the CPS.

2.3 CONSTRUCTION ACTIVITIES

A summary of the major construction activities undertaken in this reporting period is shown in *Table 2.1* and illustrated in *Annex A3*.

Table 2.1 Summary of Construction Activities Undertaken from 1 January to 31 January 2014

Construction Activities Undertaken

- Structural addition and alteration works at Block 3, Block 4, Block 6, Block 7, Block 9, Block 11, Block 12, Block 14, Block 15, Block 17 and Block 19;
- Roof tiling replacement works at Block 2, Block 3, Block 4, Block 9 and Block 10;
- Demolition works at Block 3, Block 12, Block 14 and Block 15;
- New structure construction at Block 14;
- Underpinning works at Block 3, Block 9 and Block 19;
- E&M opening at Block 1;
- Revetment wall strengthening of R806;
- Basement construction at Parade Ground;
- Timber doors and windows repair works at Block 1, Block 2, Block 3, Block 4, Block 8, Block 9, Block 10, Block 13, Block 14 and Block 17;
- E&M installation at Block 1;
- External and lateral support work at Old Bailey Wing and Arbuthnot Wing;
- Removal of non-structural infill wall at Block 3 and Block 14;
- Façade cleaning at Block 1, Block 6, Block 7 and Block 10;
- Façade repair at Block 1, Block 6 and Block 7;
- Structural timber floor repair at Block 3, Block 6 and Block 7;
- Balcony repair at Block 1, Block 6 and Block 7;
- Salvage of R54;
- Excavation of pottinger ramp;
- Arbuthnot Road utilities diversion work;
- Drainage works at Block 17; and
- Channel planking work at Block 12.

2.4 PROJECT ORGANISATION

The Project organisation chart and contact details are shown in *Annex B*.

2.5 STATUS OF ENVIRONMENTAL APPROVAL DOCUMENTS

A summary of the relevant permits, licences, and/or notifications on environmental protection for this Project since the granting of the EP in April 2011 is presented in *Table 2.2*.

Table 2.2 Summary of Environmental Licensing, Notification and Permit Status

Permit/ Licences/ Notification	Reference	Validity Period	Remarks
Environmental Permit (EP)	EP-408/2011	-	Superseded on 10 January 2012
	EP-408/2011/A	-	Superseded on 22 March 2012
	EP-408/2011/B	Throughout the Contract	Permit granted on 22 March 2012

Notification of Construction Works as required under Air Pollution Control (Construction Dust) Regulation	Ref. No. 332920	Throughout the Contract	-
Registration of Waste Producer under Waste Disposal Ordinance	Waste Producer No.: 5213-122-G2347-25	Throughout the Contract	-
Effluent Discharge License under Water Pollution Control Ordinance	License No. WT00010633-2011	21 Oct 2011 – 31 Oct 2016	-
Notification of Commencement of Asbestos Abatement Work under Air Pollution Control Ordinance	-	Throughout the Contract	EPD's letter (EPD's ref.: (5) in EPAC/A/4/000/23 3 II) dated 2 December 2011 satisfied that the content of the asbestos abatement plan (Report No.: 0210/11/ED/0078A) is in accordance with the APCO
Approval of Asbestos Abatement Work (Phase 2)	-	Earliest commencement date on 26 January 2012	EPD's letter (EPD's ref:() in EPAC/A/4/000/23 3) dated 18 January 2012.
Construction Noise Permit (CNP)	GW-RS0734-12	11 July 2012 at 0200 hours to 2 August 2012 at 0400 hours	Expired.
	GW-RS0839-12	13 August 2012 at 1900 hours to 31 December 2012 at 0700 hours	Expired.
	GW-RS1162-12	1 December 2012 at 0000 hours to 28 March 2013 at 0600 hours	Expired.
	GW-RS0113-13	1 February 2013 at 0200 hours to 31 May 2013 at 0400 hours	Expired.
	GW-RS1301-12	2 January 2013 at 1900 hours to 29 June 2013 at 2300 hours	Expired.
	GW-RS0084-13	24 January 2013 at 1900 hours to 29 June 2013 at 0700 hours	Expired.
	GW-RS0638-13	16 June 2013 at 0700 hours to 15 September 2013 at	Expired.

	1900 hours	
GW-RS0901-13	14 August 2013 at 0000 hours to 31 October 2013 at 0600 hours	Expired.
GW-RS0714-13	29 June 2013 at 1900 hours to 28 December 2013 at 2400 hours	Expired.
GW-RS0745-13	5 July 2013 at 1900 hours to 30 December 2013 at 2300 hours	Expired.
GW-RS1110-13	7 October 2013 at 0200 hours to 31 December 2013 at 0400 hours	Expired.
GW-RS1205-13	4 November 2013 at 0000 hours to 30 January 2014 at 2400 hours	-
GW-RS1275-13	13 November 2013 at 0000 hours to 30 April 2014 at 2400 hours	-
GW-RS1461-13	29 December 2013 at 0000 hours to 28 June 2014 at 2400 hours.	-
GW-RS0062-14	10 February 2014 at 0000 hours to 31 March 2014 at 2400 hours.	-

3.1 Noise Monitoring

3.1.1 Monitoring Location

The construction noise monitoring locations are listed in *Table 3.1* and are shown in *Annex C*.

Table 3.1 Construction Phase Noise Monitoring Station

Monitoring Location	Proposed Construction Noise Monitoring Station			toring Station
	ID in EM&A Manual	ID	Type of Measurement	Remark
Rooftop of Ho Fook Building	N2	NM2	Façade	-
Rooftop of Chancery Mansion		NM6	Façade	Accesses to the original proposed monitoring location in the EM&A Manual, Chancery House (N5), were denied; alternative location of Chancery Mansion (N6), were therefore proposed and approved by the Authorised Person (AP), the Independent Environmental Checker (IEC) and EPD.

The noise sensitive receivers are also shown in *Annex C*.

3.1.2 Monitoring Parameters, Frequency and Programme

Weekly construction noise monitoring was conducted in accordance with the requirements stipulated in the EM&A Manual. The monitoring programme for this reporting period is shown in *Annex D*.

The construction noise levels were measured in terms of A-weighted equivalent continuous sound pressure level ($L_{\rm eq}$) in decibels dB(A). $L_{\rm eq\,(30min)}$ were used as the monitoring parameter for the time period in between 0700 – 1900 hours on normal weekdays. Supplementary information for data auditing, two statistical sound levels L_{10} and L_{90} - the levels exceeded for 10 and 90 percent of the time respectively, were also recorded during the monitoring for reference. The measured noise levels were logged in every 5 minutes throughout the impact monitoring period.

3.1.3 Monitoring Equipment and Methodology

Construction noise measurements were conducted in accordance with the calibration and measurement procedures as stated in *Annex – General Calibration and Measurement Procedures* of *Technical Memorandum on Noise from Construction Work other than Percussive Piling (GW-TM)* issued under the *Noise Control Ordinance (NCO)* (Cap 400).

The sound level meters and calibrator used for the noise measurement, as listed in *Table 3.2*, complies with the IEC 651: 1979 and 804:1985 (Type 1) specifications. The calibration certificates of the sound level meters are appended in *Annex E*.

Table 3.2 Noise Monitoring Equipment

Monitoring Stations	Monitoring Equipment (Sound Level Meter and Calibrator)
NM2, NM6	<u>Calibrator</u> Rion NC-73 (S/N 10786708)
	Sound Level Meter
	Rion NL-31 (S/N 00410224)

Immediately prior to and following the noise measurements, the accuracy of the measurement equipment was checked using an acoustic calibrator generating a known sound pressure level at a known frequency.

Measurements were accepted as the calibration level from before and after the noise measurement agree to within 1.0 dB(A).

3.1.4 Event / Action Plan

Table 3.3 Action and Limit Levels for Construction Noise Monitoring

Noise Monitoring Location	Action Level	Limit Level, L _{eq(30mins), dB(A)}	Remark
NM2, NM6	When one documented complaint is received from any one of the sensitive receivers	75 (note)	Applicable during 0700 – 1900 hours on normal weekdays.

Notes:

- a) Acceptable Noise Levels for Area Sensitivity Rating of A/B/C. Limit Level is reduced to 70dB(A) for schools and 65dB(A) during school examination periods.
- b) If works are to be carried out during restricted hours, the conditions stipulated in the CNP issued by the NCA have to be followed.

The Event / Action Plan (EAP) for noise monitoring is presented in *Annex F*.

3.1.5 Mitigation Measures

The mitigation measures in accordance with the EP, EIA and EM&A Manual and their implementation status are presented in *Annex G*.

3.2 CULTURAL HERITAGE

3.2.1 Vibration Monitoring

In accordance with the EM&A Manual, vibration monitoring is required and the vibration control limits and vibration monitoring proposal are defined by a specialist for AMO's approval.

A set of initial readings should be recorded prior to commencement of each stage of demolition works or trial piling works. The baseline vibration monitoring should be conducted for duration of 5 minutes on the measurement day(s) at each vibration monitoring location.

Vibration Monitoring for Demolition Works

There are five phases/stages of vibration monitoring to be carried out for demolition works, namely Initial Reading Phase, Monitoring Stage 1, Monitoring Stage 2, Monitoring Stage 3 and Monitoring Stage 4. The monitoring location is shown in *Annex L*. The vibration monitoring should be conducted for duration of 5 minutes on the days with demolition works at each vibration monitoring location.

Vibration Monitoring for Trial Piling and Pipe/Bored Piling Works

Vibration monitoring for trial piling works and pipe/bored piling works is required. The monitoring location is shown in *Annex L*. The vibration monitoring should be conducted for duration of 5 minutes on the days with trial piling works or pipe/bored piling works at each vibration monitoring location.

Vibration Monitoring for Other Construction Works

Vibration monitoring for specific construction works other than demolition works, trial piling works and pipe/bored piling works is also required in accordance with Building Department's requirement. The monitoring location is shown in *Annex M*. The number and location of monitoring location will depend on the location of the specific construction works. The vibration monitoring should be conducted for duration of 5 minutes on a daily basis (working day) at each vibration monitoring location.

Alert, Alarm and Action Levels

The Alert, Alarm and Action (AAA) Levels are to be implemented during the vibration monitoring and shown in *Table 3.4*.

Table 3.4 Alert, Alarm and Action (AAA) Levels for Vibration Monitoring

Instrument Type	Item Monitored	Alert Level	Alarm Level	Action Level
Vibration	Horizontal	2.0 mm/s	2.5 mm/s	3.0 mm/s
Monitoring	Movement			

The Event / Action Plan (EAP) for vibration monitoring is shown in *Table 3.5*.

Table 3.5 Event and Action Plan for Vibration Monitoring

Events	Action
Exceedance of Alert Level	Notify Management Contractor
Exceedance of Alarm Level	Notify Authorised Person/ Resident Engineer

Events	Action
Exceedance of Action Level	Cease Works and submit mitigation

3.2.2 Mitigation Measures

Cultural heritage mitigation measures (including those for archaeology) in accordance with the EP, EIA and EM&A Manual were implemented by the Contractor and the implementation status is given in *Annex G*.

3.3 LANDSCAPE AND VISUAL MONITORING

In accordance with the EM&A Manual, inspections of affected trees were conducted by an experienced and appropriately trained arborist. All irregularities that deviate from the recommended tree protection measures or could impose deleterious impacts on the protected trees were reported. Besides, implementation of mitigation measures for landscape and visual resources recommended in the EIA Report were also monitored during the site inspection.

3.3.1 Mitigation Measures

Landscape and visual mitigation measures in accordance with the EP, EIA and EM&A Manual were implemented by the Contractor and the implementation status is given in *Annex G*.

3.4 ENVIRONMENTAL REQUIREMENTS IN CONTRACT DOCUMENTS

The environmental requirements as specified in the contract documents were reviewed and were covered in the EIA's requirements.

4 IMPLEMENTATION STATUS ON ENVIRONMENTAL PROTECTION REQUIREMENTS

The Contractor has generally implemented the environmental mitigation measures (including those for archaeology) and requirements as stated in the EIA Report, the EP and EM&A Manual and the contract documents. The implementation status during the reporting period is summarized in *Annex G*.

Status of required submissions under the EP during the reporting period is presented in *Table 4.1*.

Table 4.1 Status of Required Submissions

Submission		Submission Date
EP Condition		
Condition 3.4	Twenty-sixth Monthly EM&A Report	14 January 2014

MONITORING RESULTS

5.1 Noise

5

A total of 5 sets of 30-minute construction noise measurements were carried out at the monitoring stations (NM2 and NM6) during normal weekdays of the reporting period. The monitoring results together with graphical presentations are presented in *Annex H*. The local impacts observed near the monitoring stations of NM2 and NM6 were summarised below:

- NM2: construction noise from activities in the Project Site and traffic noise from Old Bailey Street.
- NM6: construction noise from activities in the Project Site and traffic noise from Chancery Lane.

No exceedance of Limit Level of construction noise was recorded during the reporting period. The Action Level of construction noise (complaint received) was triggered twice during the reporting period. An investigation for each reported case was carried out and the findings are presented in *Section 7.4*.

5.2 CULTURAL HERITAGE

5.2.1 Vibration Monitoring

Trial Piling and Piling works

Vibration monitoring carried out for the trial piling and piling works during the reporting period are listed below:

- 24 vibration monitoring measurements for the basement construction at Parade Ground;
- 24 vibration monitoring measurements at Block 8;
- 24 vibration monitoring measurements at Old Bailey Wing (Block 50);
- 24 vibration monitoring measurements at Block 51; and
- 24 vibration monitoring measurements at Block 17.

The monitoring results are presented in *Annex L*.

Other Construction Works

Vibration monitoring carried out for other construction works during the reporting period are listed below:

- 24 vibration monitoring measurements for the structural addition and alteration works at Block 1;
- 24 vibration monitoring measurements for the structural addition and alteration works at Block 14;
- 24 vibration monitoring measurements for the structural addition and alteration works at Block 11.

The monitoring results are presented in *Annex M*.

All monitoring results were below the Alert/Alarm/Action Levels.

5.2.2 Heritage Site Audit

Heritage site audits were conducted on 2, 3, 6, 7, 8, 9, 10, 13, 14, 15, 16, 17, 20, 21, 22, 23, 24 and 28 January 2014 by the Heritage Checker during the reporting period. Major observations and recommendations during the site inspections were listed below:

2 January 2014

• Request for inspection for timber window frames in Block 1 was made but it was not yet ready for inspection.

6, 16 and 17 January 2014

 It was observed that hacking off of plasterwork for concealed conduits was being carried out without any protections to the Character Defining Elements (CDEs).

13 January 2014

• Installation of window frames at Block 3 was not in accordance with contract documents. The Contractor was notified to follow up.

17 January 2014

• It was observed that the new shutters and windows were fitted with open joints. The Contractor was notified to follow up.

23 January 2014

 Damages to doors in Block 1 first floor was observed due to lack of protection. The Contractor was notified to follow up.

The Contractor was urged to follow-up the necessary rectification based on the inspection findings.

The follow-up actions recommended in the heritage site audits from the last reporting period (December 2013) have generally been implemented.

5.3 LANDSCAPE AND VISUAL

The tree inspection was conducted by the arborist on 2 January 2014 and major observations and recommendations in the reporting period are summarised in *Table 5.1*. The tree inspection report is contained in *Annex J*.

Table 5.1 Findings of Monthly Tree Inspection in the Reporting Period

Tree No.	Botanical Name	Overall Health Condition	Arborist's Observations / Recommendations
Tree -5	Mangifera indica	Good	To add mulch at the planter.
Tree -6	Aleurites moluccana	Fair	To add mulch at the planter;
			 To add a small cordon zone round the tree.
Tree-7	Aleurites moluccana	Fair	 To add mulch at the planter;
			 To add a small cordon zone round the tree.
Tree-8	Plumeria rubra	Fair	 To add mulch at the planter;
			 To add a small cordon zone round the tree.
Tree-9	Araucaria cunninghamia	Fair	• To keep close monitoring on the sap flow;
			 To add mulch at the planter;
			 To add a small cordon zone round the tree.
Tree-11	Dracaena marginata	Fair	To add mulch at the planter.

5.4 WASTE MANAGEMENT

Wastes generated from this Project include inert construction and demolition (C&D) materials and non-inert C&D materials. Non-inert C&D materials were made up of wastes such as general refuse. With reference to relevant handling records and trip tickets of this Project, the quantities of different types of waste generated in the reporting period are summarised in *Table 5.2*. The non-inert C&D materials and general refuse generated from the Project were disposed of at the SENT Landfill. 11,880 kg of metal was generated and sent to recyclers for recycling. No plastic waste or paper/cardboard packaging was generated during the reporting period. No chemical waste was produced during the reporting period.

Table 5.2 Quantities of Waste Generated from the Project

Month / Year	Quantity						
-	C&D	C&D	Chemical Waste		Recycled materials		
		Materials	Solid	Liquid	Paper /	Plastics	Metals
	(inert) (a)	(non-inert) (b)			cardboard		
January 2014	3813.53	97.87	0 kg	0 L	0 kg	0 kg	11,880
	tonnes	tonnes					kg

Notes:

- (a) Inert C&D materials include bricks, concrete, building debris, rubble and excavated soil.
- (b) The figure presented under non-inert C&D materials represents quantities of non-recyclable materials such as general refuse which were disposed of at SENT Landfill. Recycled materials are reported separately.

6 ENVIRONMENTAL SITE INSPECTION

Joint environmental site inspection was conducted by the representatives of the Contractor, IEC and the ET in the reporting period on 16 January 2014. There was no non-compliance recorded during the site inspection.

Follow-up Actions for the Last Site Audit

Nil.

Observations and Recommendations of this Reporting Month

Nil.

ENVIRONMENTAL NON-CONFORMANCE

7.1 SUMMARY OF MONITORING EXCEEDANCE

No exceedance of Limit Level of construction noise or Alert, Alarm and Action Levels of vibration was recorded during the reporting period. The Action Level of construction noise (complaint received) was triggered during the reporting period.

7.2 SUMMARY OF ENQUIRY

7

No enquiry was recorded during the reporting period.

7.3 SUMMARY OF ENVIRONMENTAL NON-COMPLIANCE

No non-compliance event was recorded during the reporting period.

7.4 SUMMARY OF ENVIRONMENTAL COMPLAINT

Two complaints were received during the reporting period. Information about the complaints is summarised in *Table 7.1*.

Table 7.1 Summary of Complaints Received

Date of Complaint Received by the Contractor	Means by which complaint was received	Nature of complaint
14 January 2014	Home Affairs Department	Noise nuisance
17 January 2014	НКЈС	Noise nuisance

On 14 January 2014, an email complaint on noise nuisance was transferred to HKJC by Home Affairs Department and subsequently received by construction contractor, Gammon Construction Limited (GCL) on 14 January 2014. The complainant, a neighbourhood resident, mentioned that noise generated from daily construction activities was disturbing. Additionally, she complained about noise nuisance from piling works on Saturday afternoons, loud conversations from construction workers and occasional night works. According to the Contractor, all daytime construction activities are being carried out between 0700 to 1900 hours on normal weekdays (i.e. Monday to Saturday). All piling works were completed on 4 October 2013 and no piling works were conducted. Piling rigs have been demobilized at night-time on 9-11 December 2013 and 7 January 2014. Construction noise permits (CNPs) (GW-RS1110-13 and GW-RS1205-13) were obtained from the EPD for the demobilization of piling rigs. According to the requirement of the Environmental Permit (EP) of the Project, regular daytime noise monitoring at designated noise monitoring stations were conducted and the monitoring results showed compliance with the construction noise standard for the last four months. It is understood that piling works is being

conducted at a nearby construction site at 18 Staunton Street which may be the piling work noise perceived by the complainant. On 15 January 2014, GCL has notified all workers and operation supervisor of the complaint and reminded them to minimise the potential noise generated as much as possible during any work activities and to keep the conversation noise level down at all times. Notices were also put on site entrances and workers rest areas on 15 January 2014 as a reminder to workers to avoid engaging in loud conversations.

On 17 January 2014, an email complaint on noise nuisance was received by HKJC and transferred to GCL. The complainant mentioned the excavation works at the Victoria Prison has been causing deafening noise for weeks. He also complained the lengthy construction period of the site. According to the Contractor, the loud noise mentioned by the complainant may be related to the trimming down of the bored piles and foundation piles for the construction of the capping beam at the Old Bailey Wing, and the breaking up of the boulders during excavation at and near the Arbuthnot Wing. These work activities commenced in December 2013 and are expected to be completed in February 2014. HKJC replied to the complainant by email on 17 January 2014 to explain the construction status of the Project. On 17 January 2014, the Contractor has notified all workers and operation supervisor of the complaint and reminded them to minimise the potential noise generated as much as possible during any work activities. In particular, the Contractor has been reminded to provide acoustic curtain, where applicable, to the handheld mechanical equipment and properly install noise barriers during major construction activities in the future.

The Complaint Investigation Reports and the cumulative number of complaints are presented in *Annex K*.

7.5 SUMMARY OF ENVIRONMENTAL SUMMONS AND SUCCESSFUL PROSECUTION

No summons was received during the reporting period.

8 FUTURE KEY ISSUES

8.1 KEY ISSUES FOR THE COMING MONTH

Works to be undertaken for the coming monitoring period are summarised in *Table 8.1*.

Table 8.1 Construction Works to be Undertaken in the Coming Month

Work to be Undertaken

- Structural addition and alteration works at Block 2, Block 3, Block 4, Block 11, Block 12, Block 14, Block 15 and Block 19;
- Roof tiles replacement works at Block 2, Block 3, Block 4, Block 9 and Block 10;
- Demolition works to Block 3, Block 4, Block 9, Block 10, Block 13, Block 15;
- Underpinning works of Block 3, Block 9 and Block 19;
- Basement construction at Parade Ground;
- Timber doors and windows repair works at Block 1, Block 2, Block 3, Block 4, Block 6, Block 7, Block 8, Block 9, Block 14 and Block 17;
- E&M installation at Block 1;
- External and lateral support work at Old Bailey Wing and Arbuthnot Wing; and
- Arbuthnot Wing pile cap construction.

Potential environmental impacts arising from the above construction activities are mainly associated with dust, construction noise, site runoff and waste management.

8.2 MONITORING SCHEDULE FOR THE NEXT MONTH

The tentative schedule of noise monitoring for the next reporting period is presented in *Annex D*.

8.3 CONSTRUCTION PROGRAMME FOR THE NEXT MONTH

The most updated construction programme for the Project is presented in *Annex I*.

9 CONCLUSIONS

The Environmental Monitoring and Audit (EM&A) Report presents the EM&A works undertaken during the period from 1 January to 31 January 2014 in accordance with EM&A Manual and the requirement under EP-408/2011/B.

No exceedance of Limit Level of construction noise was recorded at designated monitoring stations during the reporting period. The Action Level of noise (complaint received) was triggered during the reporting period and investigations were carried out.

No exceedance of Alert, Alarm and Action Levels of vibration was recorded during the reporting period.

No enquiry was received during the reporting period.

No non-compliance event was recorded during the reporting period.

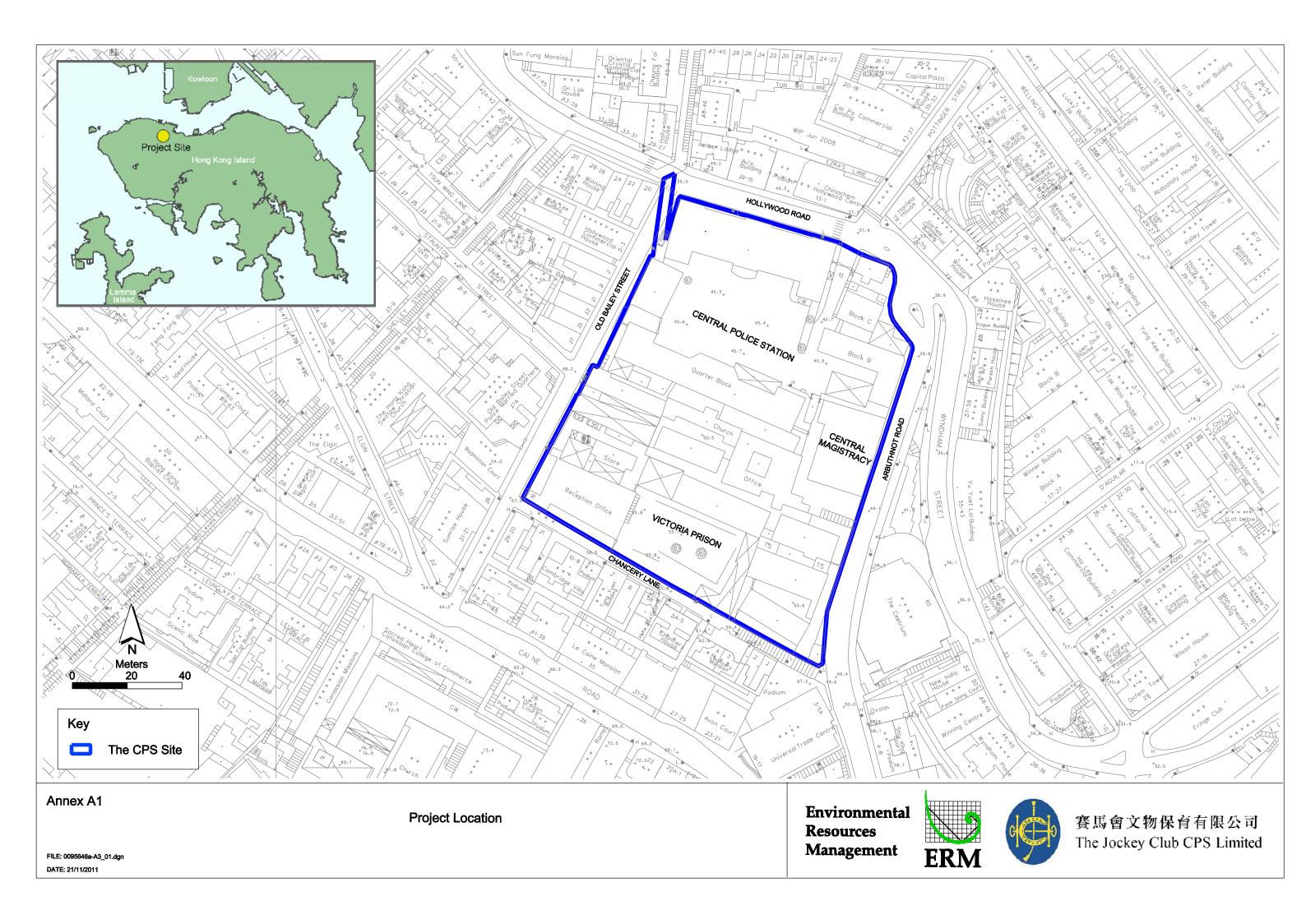
Two complaints were received during the reporting period.

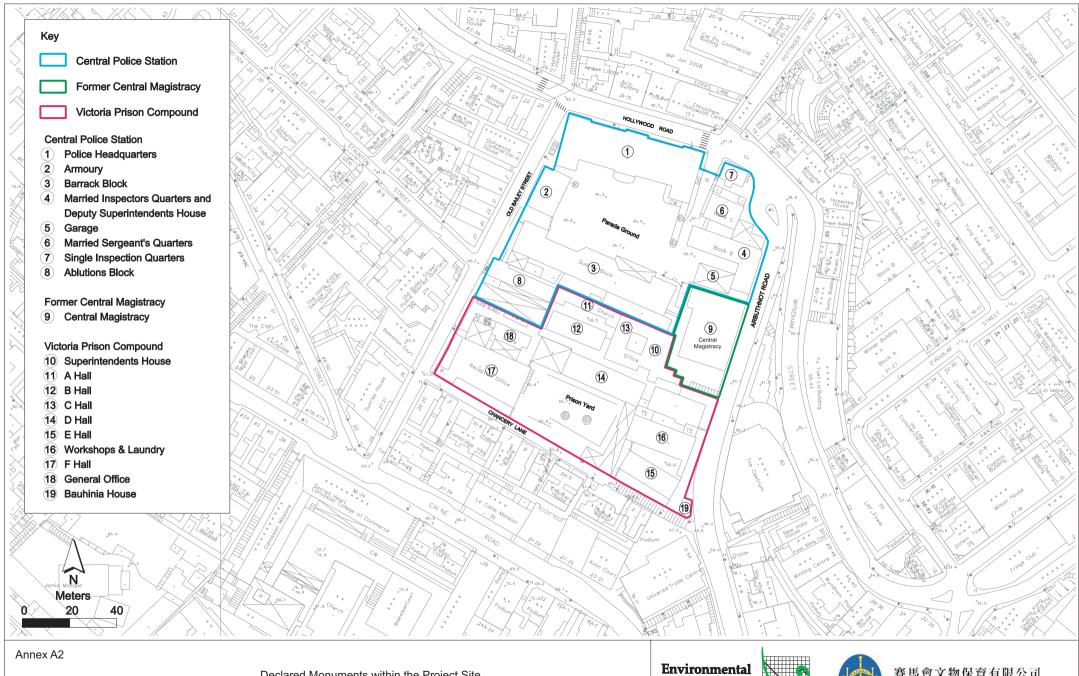
No summons/prosecution was received during the reporting period.

The ET will keep track on the EM&A programme to ensure compliance of environmental requirements and the proper implementation of all necessary mitigation measures.

Annex A

Locations of Works Areas and the Surroundings





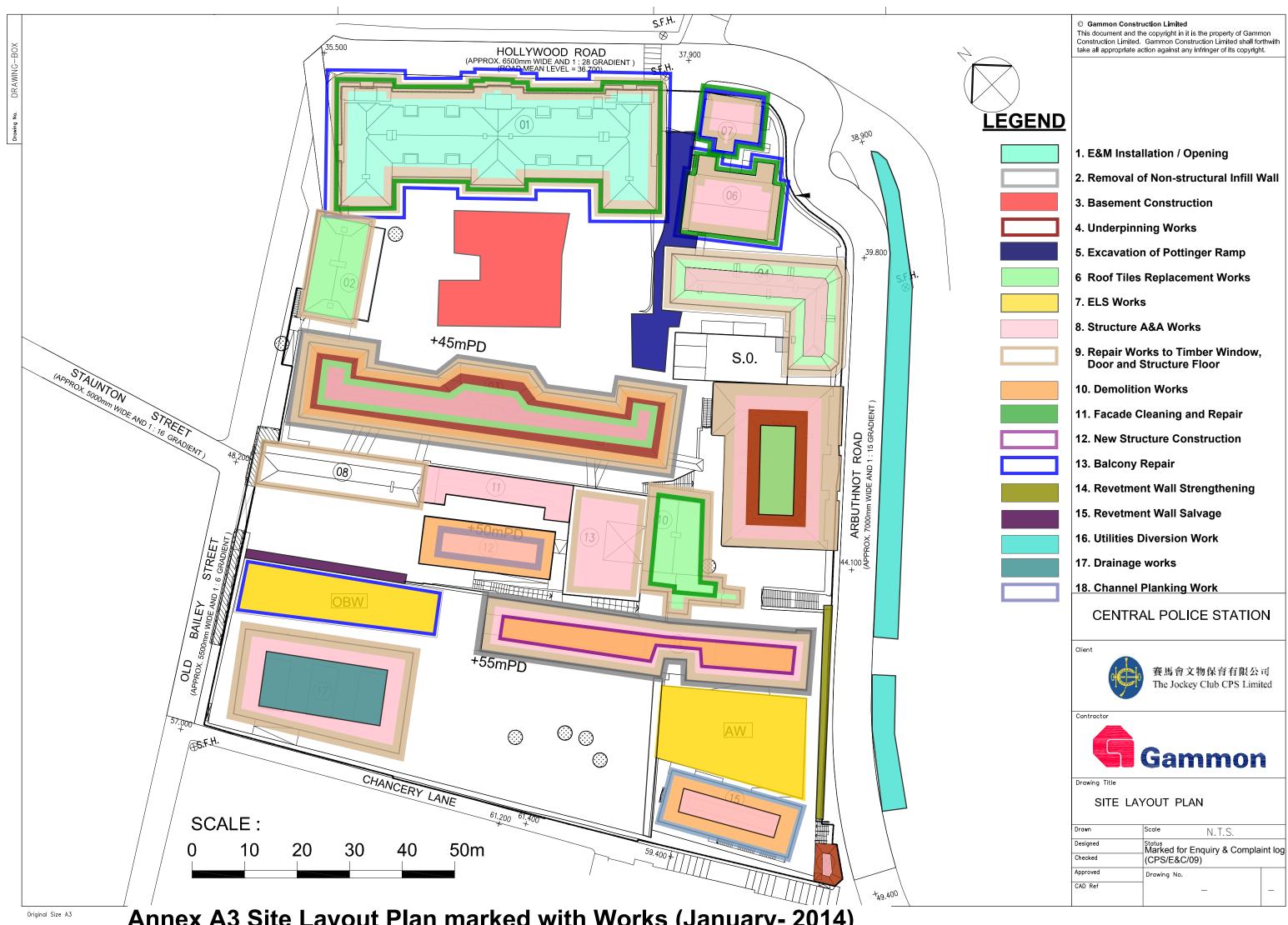
FILE: 0095646b1-A3.dgn DATE: 07/12/2011

Declared Monuments within the Project Site

Resources Management



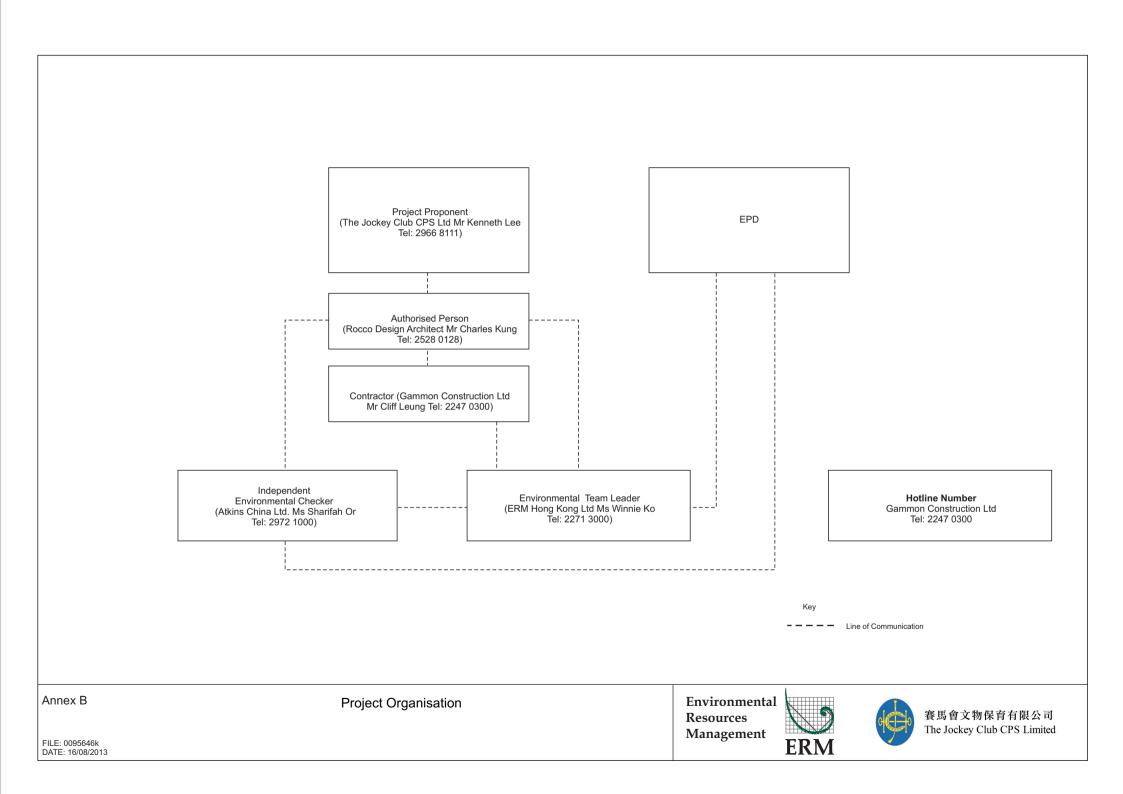




Annex A3 Site Layout Plan marked with Works (January- 2014)

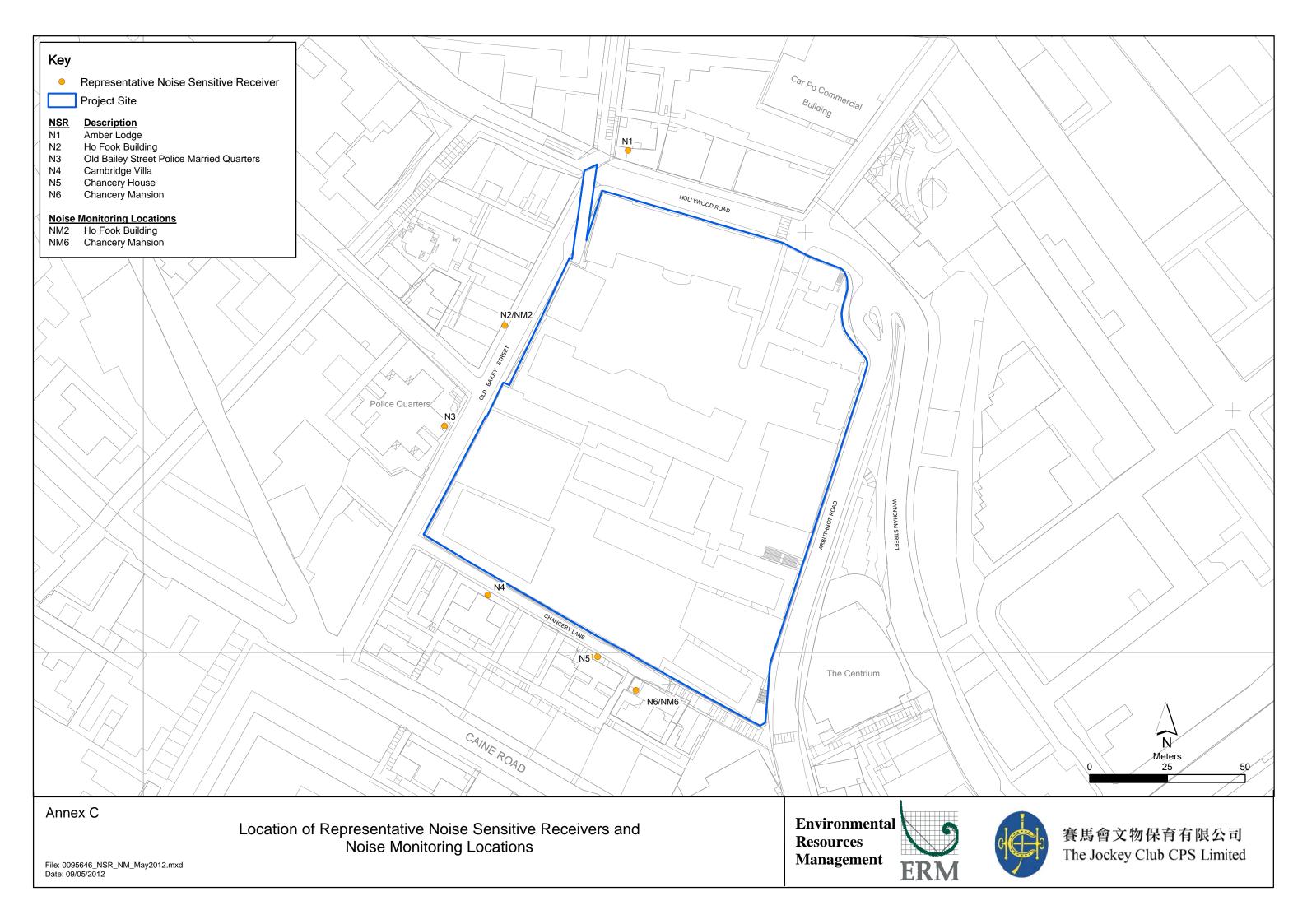
Annex B

Project Organization Chart and Contact Detail



Annex C

Locations of Noise Monitoring Stations and Noise Sensitive Receivers



Annex D

Monitoring Schedule of the Reporting Period and Next Month

Central Police Station Compound Conservation and Revitalisation (Ho Fook Building - NM2 & Chancery Mansion - NM6) Monitoring Schedule for Reporting Month - January 2014

Sunday	Monday	Tuesday	Wednesday	Thursday	Friday	Saturday
	j	·	01-Jan	02-Jan	03-Jan	04-Jan
			Public Holiday			Noise Monitoring at NM2 & NM6
05-Jan	06-Jan	07-Jan	08-Jan	09-Jan	10-Jan	11-Jan
					Noise Monitoring at NM2 & NM6	
12-Jan	13-Jan	14-Jan	15-Jan	16-Jan	17-Jan	18-Jan
				Noise Monitoring at NM2 & NM6		
19-Jan	20-Jan	21-Jan	22-Jan	23-Jan	24-Jan	25-Jan
			Noise Monitoring at NM2 & NM6			
26-Jan	27-Jan	28-Jan	29-Jan	30-Jan	31-Jan	
		Noise Monitoring at NM2 & NM6			Public Holiday	

Central Police Station Compound Conservation and Revitalisation (Ho Fook Building - NM2 & Chancery Mansion - NM6) Monitoring Schedule for Next Reporting Month - February 2014

Sunday	Monday	Tuesday	Wednesday	Thursday	Friday	Saturday
,	į	,	Í	,	j	01-Feb
						Public Holiday
02-Feb	03-Feb	04-Feb	05-Feb	06-Feb	07-Feb	08-Feb
	Public Holiday	Noise Monitoring at NM2 & NM6				
09-Feb	10-Feb	11-Feb	12-Feb	13-Feb	14-Feb	15-Feb
	Noise Monitoring at NM2 & NM6					Noise Monitoring at NM2 & NM6
16-Feb	17-Feb	18-Feb	19-Feb	20-Feb	21-Feb	22-Feb
					Noise Monitoring at NM2 & NM6	
23-Feb	24-Feb	25-Feb	26-Feb	27-Feb	28-Feb	
				Noise Monitoring at NM2 & NM6		

Annex E

Calibration Reports for Calibrators and Sound Level Meters



Sun Creation Engineering Limited

Calibration and Testing Laboratory

Certificate of Calibration

校正證書

Certificate No.: C133573

證書編號

ITEM TESTED / 送檢項目 (Job No. / 序引編號: IC13-1422)

Description / 儀器名稱 :

Sound Level Meter

Manufacturer / 製造商 Model No. / 型號

Rion NL-31

Serial No. / 編號

00410224

Supplied By / 委託者

Envirotech Services Co.

Shop 6, G/F., Casio Mansion, 209 Shaukeiwan Road,

Hong Kong

TEST CONDITIONS / 測試條件

Temperature / 溫度 : $(23 \pm 2)^{\circ}$ C Relative Humidity / 相對濕度 :

Line Voltage / 電壓 :

TEST SPECIFICATIONS / 測試規範

Calibration check

DATE OF TEST / 測試日期 14 June 2013

TEST RESULTS / 測試結果

The results apply to the particular unit-under-test only.

All results are within manufacturer's specification.

The results are detailed in the subsequent page(s).

The test equipment used for calibration are traceable to National Standards via:

- The Government of The Hong Kong Special Administrative Region Standard & Calibration Laboratory
- Rohde & Schwarz Laboratory, Germany
- Fluke Everett Service Center, USA
- Agilent Technologies, USA

Tested By

測試

Certified By

核證

Date of Issue

17 June 2013

簽發日期 K K Wong

The test equipment used for calibration are traceable to the Nation Standards as specified in this certificate. This certificate shall not be reproduced except in full, without the prior

本證書所載校正用之測試器材均可溯源至國際標準。局部複印本證書需先獲本實驗所書面批准。

Sun Creation Engineering Limited - Calibration & Testing Laboratory

c/o 4/F, Tsing Shan Wan Exchange Building, 1 Hing On Lane, Tuen Mun, New Territories, Hong Kong

輝創工程有限公司 - 校正及檢測實驗所

co香港新界屯門興安里一號青山灣機樓四樓 Tel/電話: 2927 2606 Fax/傳真: 2744 8986

E-mail/電郵: callab@suncreation.com

Website/網址: www.suncreation.com



Sun Creation Engineering Limited

Calibration and Testing Laboratory

Certificate of Calibration 校正證書

Certificate No.: C133573

證書編號

- The unit-under-test (UUT) was allowed to stabilize in the laboratory for over 12 hours, and switched on to warm up for over 10 minutes before the commencement of the test.
- Self-calibration was performed before the test. 2.
- The results presented are the mean of 3 measurements at each calibration point. 3.
- 4. Test equipment:

Equipment ID CL280 CL281

Description 40 MHz Arbitrary Waveform Generator Multifunction Acoustic Calibrator

Certificate No. C130019 DC110233

Test procedure: MA101N. 5.

Results: 6.

Sound Pressure Level

6.1.1 Reference Sound Pressure Level

	UU	JT Setting		Applied	Value	UUT	IEC 61672 Class 1
Range	Mode	Frequency	Time	Level	Freq.	Reading	Spec.
(dB)		Weighting	Weighting	(dB)	(kHz)	(dB)	(dB)
30 - 120	L_{A}	A	Fast	94.00	1	93.6	± 1.1

6.1.2 Linearity

	U	JT Setting		Applied	Value	UUT
Range	Mode	Frequency	Time	Level	Freq.	Reading
(dB)		Weighting	Weighting	(dB)	(kHz)	(dB)
30 - 120	L_{A}	A	Fast	94.00	1	93.6 (Ref.)
				104.00		103.6
				114.00		113.6

IEC 61672 Class 1 Spec. : \pm 0.6 dB per 10 dB step and \pm 1.1 dB for overall different.

Time Weighting 6.2

	UU	T Setting		Applied	Value	UUT	IEC 61672 Class 1
Range	Mode	Frequency	Time	Level	Freq.	Reading	Spec.
(dB)		Weighting	Weighting	(dB)	(kHz)	(dB)	(dB)
30 - 120	L_A	A	Fast	94.00	1	93.6	Ref.
			Slow			93.5	± 0.3

The test equipment used for calibration are traceable to the Nation Standards as specified in this certificate. This certificate shall not be reproduced except in full, without the prior

本證書所載校正用之測試器材均可溯源至國際標準。局部複印本證書需先獲本實驗所書面批准。



Sun Creation Engineering Limited

Calibration and Testing Laboratory

Certificate of Calibration

校正證書

Certificate No.: C133573

證書編號

6.3 Frequency Weighting

6.3.1 A-Weighting

A- Weighting										
	UU	T Setting		Applied Value		UUT	IEC 61672 Class 1			
Range	Mode	Frequency	Time	Level	Freq.	Reading	Spec.			
(dB)		Weighting	Weighting	(dB)		(dB)	(dB)			
30 - 120	L_A	A	Fast	94.00	63 Hz	67.3	-26.2 ± 1.5			
					125 Hz	77.3	-16.1 ± 1.5			
					250 Hz	84.9	-8.6 ± 1.4			
					500 Hz	90.3	-3.2 ± 1.4			
					1 kHz	93.6	Ref.			
					2 kHz	94.9	$+1.2 \pm 1.6$			
					4 kHz	94.8	$+1.0 \pm 1.6$			
					8 kHz	92.6	-1.1 (+2.1; -3.1)			
					12.5 kHz	89.7	-4.3 (+3.0; -6.0)			

6.3.2 C-Weighting

	UU'	T Setting		Appl	ied Value	UUT	IEC 61672 Class 1
Range	Mode	Frequency	Time	Level	Freq.	Reading	Spec.
(dB)		Weighting	Weighting	(dB)		(dB)	(dB)
30 - 120	L_{C}	С	Fast	94.00	63 Hz	92.7	-0.8 ± 1.5
					125 Hz	93.4	-0.2 ± 1.5
					250 Hz	93.6	0.0 ± 1.4
					500 Hz	93.7	0.0 ± 1.4
					1 kHz	93.7	Ref.
					2 kHz	93.5	-0.2 ± 1.6
					4 kHz	93.0	-0.8 ± 1.6
					8 kHz	90.7	-3.0 (+2.1; -3.1)
					12.5 kHz	87.9	-6.2 (+3.0; -6.0)

Remarks: - UUT Microphone Model No.: UC-53A & S/N: 307154

- Mfr's Spec. : IEC 61672 Class 1

- Uncertainties of Applied Value : 94 dB : 63 Hz - 125 Hz : \pm 0.35 dB

104 dB : 1 kHz : ± 0.10 dB (Ref. 94 dB) 114 dB : 1 kHz : ± 0.10 dB (Ref. 94 dB)

- The uncertainties are for a confidence probability of not less than 95 %.

Note .

The values given in this Certificate only relate to the values measured at the time of the test and any uncertainties quoted will not include allowance for the equipment long term drift, variations with environment changes, vibration and shock during transportation, overloading, mis-handling, or the capability of any other laboratory to repeat the measurement. Sun Creation Engineering Limited shall not be liable for any loss or damage resulting from the use of the equipment.

The test equipment used for calibration are traceable to the Nation Standards as specified in this certificate. This certificate shall not be reproduced except in full, without the prior written approval of this laboratory.

本證書所載校正用之測試器材均可溯源至國際標準。局部複印本證書需先獲本實驗所書面批准。

Sun Creation Engineering Limited – Calibration & Testing Laboratory

c/o 4/F, Tsing Shan Wan Exchange Building, 1 Hing On Lane, Tuen Mun, New Territories, Hong Kong 輝創工程有限公司 – 校正及檢測實驗所

輝創工程有限公司 - 校正及檢測實驗所 c/o 香港新界屯門興安里一號青山灣機樓四樓

Tel 電話: 2927 2606 Fax/傳真: 2744 8986 E-mail/電郵: callab@suncreation.com Website/網址: www.suncreation.com



Sun Creation Engineering Limited

Calibration and Testing Laboratory

Certificate of Calibration

校正證書

Certificate No.:

C134306

證書編號

ITEM TESTED / 送檢項目 (Job No. / 序引編號: IC13-1709)

Description / 儀器名稱

Sound Level Calibrator

Manufacturer / 製造商 Model No. / 型號

Rion NC-73

Serial No./編號

10786708

Supplied By / 委託者

Envirotech Services Co.

Shop 6, G/F., Casio Mansion, 209 Shaukeiwan Road,

Hong Kong

TEST CONDITIONS / 測試條件

Temperature / 溫度 :

 $(23 \pm 2)^{\circ}$ C

Relative Humidity / 相對濕度:

 $(55 \pm 20)\%$

Line Voltage / 電壓 :

TEST SPECIFICATIONS / 測試規範

Calibration check

DATE OF TEST / 測試日期

12 July 2013

TEST RESULTS / 測試結果

The results apply to the particular unit-under-test only.

All results are within manufacturer's specification.

The results are detailed in the subsequent page(s).

The test equipment used for calibration are traceable to National Standards via:

- The Government of The Hong Kong Special Administrative Region Standard & Calibration Laboratory
- Rohde & Schwarz Laboratory, Germany
- Fluke Everett Service Center, USA
- Agilent Technologies, USA

Tested By

測試

Certified By 核證

K C/Lee

K M Wu

Date of Issue

Website/網址: www.suncreation.com

15 July 2013

簽發日期

The test equipment used for calibration are traceable to the Nation Standards as specified in this certificate. This certificate shall not be reproduced except in full, without the prior

本證書所載校正用之測試器材均可溯源至國際標準。局部複印本證書需先獲本實驗所書面批准。



Sun Creation Engineering Limited

Calibration and Testing Laboratory

Certificate of Calibration 校正證書

Certificate No.:

C134306

證書編號

1. The unit-under-test (UUT) was allowed to stabilize in the laboratory for over 12 hours before the commencement of the test.

2. The results presented are the mean of 3 measurements at each calibration point.

3. Test equipment:

Equipment ID CL130 CL281 TST150A <u>Description</u> Universal Counter Multifunction Acoustic Calibrator

Measuring Amplifier

Certificate No. C133632 DC130171 C120886

4. Test procedure: MA100N.

5. Results:

5.1 Sound Level Accuracy

UUT	Measured Value	Mfr's Spec.	Uncertainty of Measured Value
Nominal Value	(dB)	(dB)	(dB)
94 dB, 1 kHz	93.8	± 0.5	± 0.2

5.2 Frequency Accuracy

rrequericy Accuracy			
UUT Nominal Value	Measured Value	Mfr's	Uncertainty of Measured Value
(kHz)	(kHz)	Spec.	(Hz)
1	0.990	1 kHz ± 2 %	± 1

Remark: The uncertainties are for a confidence probability of not less than 95 %.

Note

The values given in this Certificate only relate to the values measured at the time of the test and any uncertainties quoted will not include allowance for the equipment long term drift, variations with environment changes, vibration and shock during transportation, overloading, mis-handling, or the capability of any other laboratory to repeat the measurement. Sun Creation Engineering Limited shall not be liable for any loss or damage resulting from the use of the equipment.

The test equipment used for calibration are traceable to the Nation Standards as specified in this certificate. This certificate shall not be reproduced except in full, without the prior written approval of this laboratory.

本證書所載校正用之測試器材均可溯源至國際標準。局部複印本證書需先獲本實驗所書面批准。

Annex F

Event / Action Plans for Noise

Annex F Event and Action Plan for Noise

Event	Action								
	Environmental Team (ET)		dependent Environmental tecker (IEC)	A	uthorised Person (AP)	C	ontractor		
Action Level	 Notify IEC and Contractor; Carry out investigation; Report the results of investigation to the IEC, AP and Contractor; Discuss with the Contractor and formulate remedial measures; Increase monitoring frequency to check mitigation effectiveness. 	3.	Review the analysed results submitted by the ET; Review the proposed remedial measures by the Contractor and advise the AP accordingly; Supervise the implementation of remedial measures.	 2. 3. 4. 	Confirm receipt of notification of failure in writing; Notify Contractor; Require Contractor to proposed remedial measures for the analysed noise problem; Ensure remedial measures are properly implemented.	1.	Submit noise mitigation proposals to IEC; Implement noise mitigation proposals.		
Limit Level	 Identify source; Inform IEC and AP; Repeat measurements to confirm findings; Increase monitoring frequency; Carry out analysis of Contractor's working procedures to determine possible mitigation to be implemented; Inform IEC, AP and EPD the causes and actions taken for the exceedances; Assess effectiveness of Contractor's remedial actions and keep IEC, EPD and AP informed of the results; If exceedance stops, cease additional monitoring. 	2.	Discuss amongst AP, ET, and Contractor on the potential remedial actions; Review Contractors remedial actions whenever necessary to assure their effectiveness and advise the AP accordingly; Supervise the implementation of remedial measures.	 1. 2. 3. 4. 5. 	Confirm receipt of notification of failure in writing; Notify Contractor; Require Contractor to propose remedial measures for the analysed noise problem; Ensure remedial measures properly implemented; If exceedance continues, consider what portion of the work is responsible and instruct the Contractor to stop that portion of work until the exceedance is abated.	 1. 2. 3. 4. 5. 	Take immediate action to avoid further exceedance; Submit proposals for remedial actions to IEC within 3 working days of notification; Implement the agreed proposals; Resubmit proposals if problem still not under control; Stop the relevant portion of works as determined by the AP until the exceedance is abated.		

Annex G

Summary of Implementation Status

Annex G Implementation Schedule for Environmental Protection Measures

EIA Ref.	EM&A Ref.	Recommended Mitigation Measures	Location	When to Implement the Measure	Status
Culture	al Heritag	ge e			
S3.9.1	S3.2.6	Subject to the outcome of the archaeological investigation, if archaeological deposits are identified to be impacted by the proposed development, appropriate mitigation measures will be recommended and agreed with AMO.	In accordance with the recommendations in the Archaeological Action Plan (AAP) issued on 21 Dec 11 and approved on 30 Dec 11 by AMO	During detailed design and construction	No field work in the reporting month.
S3.9.2	S3.3.1	Vibration Monitoring A baseline condition survey and baseline vibration impact will be conducted by a specialist for the approval of AMO and Buildings Department prior to commencement of the construction works to define the vibration control limits and recommend a vibration monitoring proposal for the concerned historic buildings and structures in and outside CPS for AMO's prior approval before commencement of the construction works.	Historic buildings and structures in CPS, the granite walls at Old Bailey Street and the proposed Grade 3 historic building (No. 20 Hollywood Road)	During detailed design and construction	√
S3.9.2	\$3.3.3	Compliance of the Approved Measures and Auditing Staff training by an experience building conservation expert or relevant competent person(s) in the environmental team of the project should be provided to the on-site staffs, contractors, sub-contractors and workers of the project before commencement—of works to ensure their full understanding of the approved protection schedule, restoration proposal and work methodologies—related to cultural heritage, and their respective responsibilities in the implementation of the environmental protection measures. Regular site audit for cultural heritage should be carried out in the construction phase by an experience building conservation expert in the environmental team ("the Heritage Checker") to investigate the site practice of the contractors and workers and their compliance of the approved work methodologies with respect of conservation works, mitigations for cultural heritage and any related works.—A detailed	Whole site	Prior to and during construction	

EIA Ref.	EM&A Ref.	Recommended Mitigation Measures	Location	When to Implement the Measure	Status
		proposal of the regular audit such as methodology (e.g. performance and monitoring indicators, control tools, frequency of the audit, etc.) and the conservation professionals to be engaged should be agreed with AMO prior to work commencement. The Heritage Checker shall also attend the regular site meetings with AMO and report the compliance and effectiveness of the mitigation measures for cultural heritage.			
S3.9.3	53.3.4	Archival Recording An archival recording should be conducted to provide a detailed reference for the update of the Conservation Management Plan and inventory of historical features of the monuments, the preparation of asbuilt drawings showing the condition of the historic buildings and structures after the completion of the construction works. These archival records will be a reference source for future maintenance of the character defining elements, conservation of the monuments, interpretation and conservation education of the Site. The archival recording shall include but not limit to the video and photographic recording on the detailed process of the repair trials for different kinds of historical features, conservation works of character defining elements and historic fabrics of the monuments, and a written records of any new changes to the detailed design made in the construction phase illustrate with photos and drawings. A full set of the archives records (including both hard and soft copies) should be submitted to the AMO for approval after the work completion for record purpose. Any new findings related to the conservation of built heritage in the Site identified during the detailed design stage and construction phases shall be properly recorded in details for notification to the AMO and update of the Conservation Management Plan.	Whole Site	During detailed design, construction and prior to operation	N/A – Archival recording will be conducted at later stage.
S3.7.3	-	General Construction Methods Prior to the commencement of the modification/refurbishment works at an existing building or structure (e.g. masonry walls near the Old Bailey Wing), a site survey will be carried out by the design team, and all building dimensions and levels of the building/structure shown will be	Whole site	During construction	

EIA Ref.	EM&A Ref.	Recommended Mitigation Measures	Location	When to Implement the Measure	Status
S3.7.1 & 3.7.2	-	checked and confirmed by the contractor. Non-percussive piling methods will be adopted for the construction of the foundation for the new buildings. Protective and precaution measures to the existing buildings and structure adjacent to the work area (including the proposed Grade 3 historic building (No. 20 Hollywood road) and the granite boundary walls between the Ablutions Block of the police station (building no. 08) and the General Office of the prison area (building no. 18) which is adjacent to the new construction of the Old Bailey Wing and for an old granite walls at Old Bailey Street within 15m from the new construction) shall be provided to avoid damage to the existing features and to safeguard the structural integrity during the course of construction. Small scale handheld pneumatic tools with minimal vibration impact to the existing buildings/ structures are selected so as to have a better logistic and handling at the existing buildings and structures, which usually have only narrow working areas. In cases of the local demolition of structural elements, demountable platforms will be erected to temporarily support the affected area and divert the loading from above to avoid instability and create excessive cracking and settlement of the building/structure. Implementation and update of the Conservation Management Plan (CMP). Any new findings related to the conservation of the built heritage in the site identified during the detailed design and construction stage shall be properly recorded in details for the notification to the AMO and update in the CMP. After the construction, a cartographic and photographic recording on the restored historic buildings, historic features and the site shall be conducted and the following records shall be included into the CMP as appendices for updating and record purpose: • one set of measured drawings and photographic records showing the as-built condition of historic buildings and structures; and • an updated inventory list of the historic features together with the	Whole site	During detailed design, construction, post-construction and operation	√ - CMP was implemented during the reporting month. There were no updates for the CMP.

EIA Ref.	EM&A Ref.	Recommended Mitigation Measures	Location	When to Implement the Measure	Status
Landsca	ipe & Visu	al		1	
S4.7.27	-	In-situ Tree Protection - Cordon Zone (CZ) Cordon off each tree along its drip line (below the crown) with a chain-link fencing of 2.5 m height with padlocked gate, allowing limited access to area only to authorized persons. The base of the perimeter fence will be sealed up to 30 cm height to ensure that no construction drainage water will enter. If grouting is to be conducted less than 5 m from the edge of the CZ, a waterproof membrane will be installed below the ground to a depth of 1.5 m on the outer edge of the CZ to prevent the subsurface lateral movement of contaminated construction wastewater from intruding the soil inside the CZ.	Whole site	During construction	√ - Part of the cordon zone of Tree-5 has been used as a worker storage room. The Contractor was recommended to pay utmost attention to potential land pollution at the worker storage room at all times. Scaffolding has been set up close to Tree-5 within the cordon zone. The Contractor was reminded to perform proper measures to protect Tree-5 during the carrying out of works within the cordon zone.
S4.7.2	-	All edges of the CZ that will be affected by excavation will undergo root pruning by a trained arborist or horticulturist, in advance of the earth work. The entire affected length of the CZ, plus 3 m additional length at both ends, shall be designated as the root pruning segment (RPS). The require trench will be opened manually in the RPS, be 1.5 m deep and 1 m wide, and closed on the same day after pruning with a good soil mix. All roots with a diameter >20 mm encountered in the course of trench opening shall be cut flushed with the inner wall of the trench. If the RPS exceeds one-quarter of the CZ circumference, the root pruning should be conducted in two stages. Each phase will tackle half of the RPS length. After the first phase, the tree will be allowed to recuperate for not less than four months before the second phase root pruning is conducted. The RPS shall be protected by sheet piles along the outer edge. The rig that installs the piles and the associated operations shall not intrude into the CZ or injure the protected tree.	Whole site	During construction	N/A – no root pruning has been conducted yet
S4.7.2	-	In-situ Tree Protection - Foliage cleansing system A sprinkler cleansing system will be installed either in the crown of the tree or at a suitable location on an adjacent building to provide the	Whole site	During construction	√

EIA Ref.	EM&A Ref.	Recommended Mitigation Measures	Location	When to Implement the Measure	Status
		means to wash the foliage of the accumulated dust when necessary, particularly in the dry season.			
S4.7.2	S4	In-situ Tree Protection - Monthly inspection Monthly inspection of affected trees by an experienced and appropriately trained arborist or horticulturist using Form 1 – Tree Group Inspection Form and Form 2 – Tree Risk Assessment Form developed by Development Bureau (http://www.trees.gov.hk/en/doc/TRAGuideline_July2010version_combine.pdf) or a form designed by a tree expert and approved by Tree Management Office. All irregularities that deviate from the recommended tree protection measures, or could impose deleterious impacts on the protected trees, must be reported to the authorized person or the tree expert within two days.	Whole site	During construction	✓
S4.7.2	-	Light Control Control of night-time lighting shall be implemented to minimise impact to adjacent VSRs.	Whole site	During construction and operation	√
S4.7.2	S4	A new planting site has been identified for compensatory tree planting in the Parade Ground. The planting is to compensate for felling of T10. The existing tree site will be enlarged to become a wide tree strip to accommodate at least six trees. The entire strip of land that accommodates T1 to T4 should be revamped to improve the soil condition for future tree growth. The new tree strip should be 4 m wide and covered by porous unit pavers to permit the entry of rain and irrigation water and air exchange between the soil and the atmosphere. The unit pavers should be supported by small columns to create a vault-like structure so as to avoid compaction of the underlying soil due to pedestrian trampling. The unit pavers will be movable to provide access to the soil underneath so that fertilizers and conditioners could be added on a	At identified compensatory tree planting location at the Parade Ground	During detailed design and construction	N/A – Compensatory Tree Planting will be conducted at later stage.

EIA Ref.	EM&A Ref.	Recommended Mitigation Measures	Location	When to Implement the Measure	Status
		regular basis. The air conditioner unit currently located near the proposed planting site should also be removed. This new tree planting site should also be provided with proper irrigation.			
		Pursuant to the "Environment, Transport and Works Bureau Technical Circular (Works) No. 3/2006 Tree Preservation", the compensation ratio should preferably be 1:1 according to trunk girth. T10 has a DBH of 20 cm (<i>Table 4.3</i>), and it is proposed that six trees of heavy standard size be planted, each with a DBH of around 10 cm and root balls of not less than 0.75 m diameter and 0.75 m depth,. Since the aggregate DBH of the new trees would be 60 cm, the rate of compensation is equivalent to three times the DBH of T10, far beyond the requirements			
		The six replacement trees should be planted in the new tree strip in two staggered rows, maximising distance between each tree to avoid mutual interference in the future. It is recommended that the species selected should have a small final dimension of less than 10 m height given the proximity to built structures such as the retaining wall and buildings. Two each of the outstanding and related flowering tree species connected to local natural history are suggested::			
		 Bauhinia 'Blakeana' a native evergreen species with deep mauve flowers and an exceptionally long flowering period from late autumn to early spring. 			
		 Bauhinia purpure, a native evergreen with lighter purple flowers from late autumn to early winter. 			
		 Bauhinia variegata, an exotic deciduous species, with pale pinkish flowers in spring to early summer often when the tree has little or no leaves. 			
S4.7.2	S4	Vertical Greening	Inner Southern Wall	During detailed design and	N/A – No vertical greening was conducted during the reporting month.
		Within the limitations of the conservation of the CPS character, greening of vertical structures should be provided where possible.		construction	
		As such it is recommended that the inner southern wall of the Site be planted as a green wall. The plantings should be inserted in between each of the large protruding piers and an offset be made from both the			

EIA Ref.	EM&A Ref.	Recommended Mitigation Measures	Location	When to Implement the Measure	Status
		top and bottom edge so that old and new are equally visible. An independent frame should be strategically positioned in order to ensure minimal disturbance to the original wall, and provide the main structural support and planting surface for the green wall. The frame on to which the new green will be planted should contain its own irrigation system so that moisture for the plants will remain mainly on the planting surface and not the exiting wall behind. The planting chosen should be appropriate to the Hong Kong climate, requiring relatively little maintenance to sustain the quality of both plants and wall.			
S4.7.2	-	New Custom Paving New, Patterned, High Quality, Concrete Custom Pavers should replace most of the existing paving in the open spaces.	Whole site	During detailed design and construction	N/A – No custom paving was conducted during the reporting month.
S4.7.2	S4	In-situ Tree Protection - Quarterly inspection Quarterly Inspection of affected and newly planted trees by an experienced and appropriately trained arborist or horticulturist using Form 1 – Tree Group Inspection Form and Form 2 – Tree Risk Assessment Form developed by Development Bureau (http://www.trees.gov.hk/en/doc/TRAGuideline_July2010version_combine.pdf) or a form designed by a tree expert and approved by Tree Management Office for a period of 12 months after construction.	Whole site	During post construction and operation	N/A – The quarterly inspection will be conducted at later stage.
Noise	II.			1	
S5.9	-	 The following site practices should be followed during the construction of the Project: Only well-maintained plant will be operated on-site and plant will be serviced regularly during the construction phase; Silencers or mufflers on construction equipment will be utilised and will be properly maintained during the construction phase; Mobile plant, if any, will be sited as far away from NSRs as possible; 	Whole Site	During construction	√

EIA Ref.	EM&A Ref.	Recommended Mitigation Measures	Location	When to Implement the Measure	Status
		 Machines and plant (such as trucks) that may be in intermittent use will be shut down between work periods or will be throttled down to a minimum; Plant known to emit noise strongly in one direction will, wherever possible, be orientated so that the noise is directed away from the nearby NSRs; and Material stockpiles and other structures will be effectively utilised, wherever practicable, in screening noise from on-site construction activities. 			
S5.9	-	Noise insulating sheet would be adopted for certain PME (eg drill rig, excavator for demolition of existing structures, etc). The noise insulating sheet should be deployed such that there would be no opening or gaps on the joints.	Whole Site	During construction	√ ·
S5.9	-	Use temporary noise barriers to mitigate the noise impact arising from the construction works, particularly for low-rise NSRs. Movable noise barriers of 3 m in height with skid footing should be used and located within a few metres of stationary plant and mobile plant such that the line of sight to the NSR is blocked by the barriers. The length of the barrier should be at least five times greater than its height. The noise barrier material should have a superficial surface density of at least 7 kg m ⁻² and have no openings or gaps.	Whole Site	During construction	√
S5.9	-	Use quiet PME as far as practicable to mitigate the construction noise impact.	Whole Site	During construction	√
S5.9	-	Scheduling of construction activities with identified grouping of PMEs.	Whole Site	During construction	√ ·
S5.11	S5	Weekly noise monitoring will be undertaken at the representative NSRs N2 Ho Fook Building and N5 Chancery House. Monthly site audits will be conducted to ensure that the recommended mitigation measures are properly implemented during the construction stage.	Whole Site	During construction	√ ·
Air Qu S6.8.1		Dust control measures stipulated in the <i>Air Pollution Control</i> (<i>Construction Dust</i>) <i>Regulation</i> will be implemented during the construction phase to control the potential fugitive dust emissions.	Whole Site	During construction	V

EIA Ref.	EM&A Ref.	Recommended Mitigation Measures	Location	When to Implement the Measure	Status
S6.8.1	-	In particular: Temporary stockpiles of dusty materials will be either covered entirely by impervious sheets; placed in an area sheltered on the top and three sides; or sprayed with water to maintain the entire surface wet at all the time.	Whole Site	During construction	V
S6.8.1	-	Impervious sheet will be provided for skip hoist for material transport.	Whole Site	During construction	V
S6.8.1	-	Vehicle washing facilities will be provided at the designated vehicle exit points.	Whole Site	During construction	V
S6.8.1	-	Every vehicle will be washed to remove any dusty materials from its chassis and wheels immediately before leaving the worksite.	Whole Site	During construction	√ ·
S6.8.1	-	Road sections between vehicle-wash areas and vehicular entrances will be paved.	Whole Site	During construction	V
S6.8.1	-	The load carried by the trucks will be covered entirely to ensure no dust emission from the vehicles.	Whole Site	During construction	V
S6.8.1	-	Hoarding of not less than 2.4m high from ground level will be provided along the Project Site boundary adjoining a road where the new buildings (Old Bailey Wing and Arbuthnot Wing) will be constructed.	Whole Site	During construction	V
S6.8.1	-	Stockpiles of more than 20 bags of cement, dry pulverised fuel ash and dusty construction materials will be covered entirely by impervious sheeting sheltered on top and 3-sides.	Whole Site	During construction	V
S6.8.1	-	An effective dust screen will be provided to enclose scaffolding, if required, from the ground floor level of building for construction of superstructure of the new buildings.	Whole Site	During construction	V
S6.8.1	-	Impervious dust screen or sheeting will be implemented for demolition of structures and renovation of outer surfaces of structures that abuts or fronts open area accessible to the public to no less than 1m higher than the highest level of the structure being demolished.	Whole Site	During construction	N. Control of the con
S6.8.1	-	The area at which demolition work takes place will be sprayed with water or dust suppression chemical immediately prior to, during and immediately after the demolition activity.	Area for Demolition Work	During construction	V

EIA Ref.	EM&A Ref.	Recommended Mitigation Measures	Location	When to Implement the Measure	Status
S6.8.1	-	ULSD will be used for all construction plant on-site.	Whole Site	During construction	V
S6.8.1	-	The engine of the construction equipment or trucks during idling will be switched off.	Whole Site	During construction	V
S6.8.1	-	Site practices such as regular maintenance and checking of construction equipment deployed on-site will be conducted to avoid any black smoke emissions and to minimise gaseous emissions.	Whole Site	During construction	N/A – Not observed.
S6.10	S3.2	Monthly environmental site audits to ensure that appropriate dust control measures are properly implemented and good construction site practices are adopted throughout the construction period.	Whole Site	During construction	V
Water (Quality		I		
S7.6	-	Channels, earth bunds or sand bag barriers will be provided on site to direct stormwater to silt removal facilities. The design of silt removal facilities will make reference to the guidelines in <i>Appendix A1</i> of <i>ProPECC PN 1/94</i> . All drainage facilities and erosion and sediment control structures will be inspected on a regular basis and maintained to confirm proper and efficient operation at all times and particularly during rainstorms. Deposited silt and grit will be removed regularly.	Whole Site	During construction	V
S7.6	-	All drainage facilities and erosion and sediment control structures will be regularly inspected and maintained to ensure proper and efficient operation at all times and particularly following rainstorms. Deposited silt and grit will be removed regularly and disposed of.	Whole Site	During construction	N/A – Not observed.
S7.6	-	Measures will be taken to reduce the ingress of stormwater into excavation areas. If the excavation of the concrete foundation is to be carried out in wet season, they will be dug and backfilled in short sections wherever practicable. Water pumped out from trenches or foundation excavations will be discharged into stormwater drains via silt removal facilities.	Whole Site	During construction	N/A – Not observed.
S7.6	-	Open stockpiles of excavated and demolition materials will be covered with tarpaulin or similar fabric during rainstorms. Measures will be taken to prevent the washing away of residues, chemicals or debris into any drainage system.	Whole Site	During construction	V

EIA Ref.	EM&A Ref.	Recommended Mitigation Measures	Location	When to Implement the Measure	Status
S7.6	-	Manholes (including newly constructed ones) will always be adequately covered and temporarily sealed so as to prevent silt, construction materials or debris being washed into the drainage system.	Whole Site	During construction	N/A – Not observed.
S7.6	-	Precautions will be taken when a rainstorm is imminent or forecasted, and actions to be taken during or after rainstorms are summarised in Appendix A2 of <i>ProPECC PN 1/94</i> . Particular attention will be paid to the control of silty surface runoff during storm events.	Whole Site	During construction	N/A – Not observed.
S7.6	-	All temporary and permanent drainage pipes and culverts provided to facilitate runoff discharge will be adequately designed for the controlled release of stormwater flows. All sediment traps will be regularly cleaned and maintained. The temporary diverted drainage will be reinstated to the original condition when the construction work has finished or the temporary diversion is no longer required.	Whole Site	During construction	N/A – Not observed.
S7.6	-	Vehicle and plant servicing areas, vehicle washing bays and lubrication bays will, as far as possible, be located within roofed areas. The drainage in these covered areas will be connected to foul sewers via a petrol interceptor.	Whole Site	During construction	N/A – Not observed.
S7.6	-	Oil leakage or spillage will be contained and cleaned up immediately. Waste oil will be collected and stored for recycling or disposal.	Whole Site	During construction	N/A – Not observed.
S7.6	-	Waste streams classifiable as chemical wastes will be properly stored, collected and treated.	Whole Site	During construction	V
S7.6	-	All fuel tanks and chemical storage areas will be provided with locks and be sited on paved areas.	Whole Site	During construction	V
S7.6	-	The storage areas will be surrounded by bunds with a capacity equal to 110% of the storage capacity of the largest tank to prevent spilled oil, fuel and chemicals from reaching the receiving waters.	Whole Site	During construction	V
S7.6	-	The Contractors will prepare guidelines and procedures for immediate clean-up actions following any spillages of oil, fuel or chemicals.	Whole Site	During construction	√

EIA Ref.	EM&A Ref.	Recommended Mitigation Measures	Location	When to Implement the Measure	Status
S7.6	-	Surface runoff from bunded areas will pass through oil/grease traps prior to discharge to the stormwater system	Whole Site	During construction	N/A – Not observed.
S7.6	-	The stormwater discharge from the site will be monitored as part of the routine monitoring under the WPCO licence, if applicable.	Whole Site	During construction	N/A – Not observed.
S7.6	-	The existing toilet facilities of the CPS will be available to the construction workforce. The sewage will be discharged to the public sewer.	Whole Site	During construction	√
S7.8	S5.2	Monthly site audits of the works areas will be carried out during the construction phase to monitor the environmental performance of the Project and to enable prompt actions to rectify any malpractice which may give rise to water pollution problem.	Whole Site	During construction	√
Waste N	Manageme	nt			
S8.5	\$6.3.1 & Table 6.1	General The Contractor shall apply for and obtain all the necessary waste disposal permits or licences are obtained prior to the commencement of the construction works.	Whole Site	During construction	√
S8.5	-	Management of Waste Disposal The construction contractor will open a billing account with the EPD. Every construction waste or public fill load to be transferred to the Government waste disposal facilities such as public fill reception facilities, sorting facilities, landfills will require a valid "chit" which contains the information of the account holder to facilitate waste transaction recording and billing to the waste producer.	Whole Site	During construction	√
S8.5	S6.2	A trip-ticket system will also be established to monitor the disposal of construction waste at landfill and to control fly-tipping. The trip-ticket system will be included as one of the contractual requirements and implemented by the contractor.	Whole Site	During construction	√

EIA Ref.	EM&A Ref.	Recommended Mitigation Measures	Location	When to Implement the Measure	Status
S8.5	S6 & Table 6.1	A recording system for the amount of wastes generated/recycled and disposed of will be established during the construction phase.	Whole Site	During construction	V
S8.5	S6.3	Reduction of Construction Waste Generation C&D material will be segregated on-site into public fill and construction waste and stored in different containers or skips to facilitate reuse of the public fill and proper disposal of the construction waste. Specific areas of the work site will be designated for such segregation and storage if immediate use is not practicable.	Whole Site	During construction	√
S8.5	S6	<u>Chemical Waste</u> The contractor will register as a chemical waste producer with the EPD.	Whole Site	During construction and operation	V
S8.5	S6	 Containers used for storage of chemical waste shall: Be suitable for the substance they are holding, resistant to corrosion, maintained in a good condition, and securely closed; Have a capacity of less than 450 L unless the specifications have been approved by the EPD; and Display a label in English and Chinese in accordance with instructions prescribed in <i>Schedule 2</i> of the <i>Regulations</i>. 	Whole Site	During construction and operation	V
S8.5	S6	 Storage areas for chemical waste shall: Be clearly labelled and used solely for the storage of chemical waste; Be enclosed on at least 3 sides; Have an impermeable floor and bunding, of capacity to accommodate 110% of the volume of the largest container or 20% by volume of the chemical waste stored in that area, whichever is the greatest; Have adequate ventilation; Be covered to prevent rainfall entering (water collected within the bund must be tested and disposed of as chemical waste, if necessary); and Be arranged so that incompatible materials are appropriately separated. 	Whole Site	During construction and operation	

EIA Ref.	EM&A Ref.	Recommended Mitigation Measures	Location	When to Implement the Measure	Status
S8.5	S6	A licensed contractor shall be employed to collect chemical waste for delivery to a licensed treatment facility.	Chemical Waste Treatment Centre at Tsing Yi	During construction and operation	√
S8.5	S6 & Table 6.1	General Refuse General refuse will be stored in enclosed bins separately from construction and chemical wastes. The general refuse will be delivered to the transfer station, separately from construction and chemical wastes, on a daily basis to reduce odour, pest and litter impacts.	Whole site	During construction	V
S8.5	S6	Recycling bins will be provided at strategic locations to facilitate recovery of aluminium can and waste paper from the Site. Materials recovered will be sold for recycling.	Whole site	During construction and operation	√
S8.5	S6	Staff Training At the commencement of the construction works, training will be provided to workers on the concepts of site cleanliness and on appropriate waste management procedures, including waste reduction, reuse and recycling.	Whole site	Commencement of construction	√ ·
S8.7	S6.1 & 6.3	Monthly audits of the waste management practices will be carried out during the construction phases to determine if wastes are being managed in accordance with the recommended good site practices. The audits will examine all aspects of waste management including waste generation, storage, recycling, transport and disposal.	Whole site	During construction	√

Remark:

- $\sqrt{}$ Compliance of Mitigation Measures
- Compliance of Mitigation but need improvement
- x Non-compliance of Mitigation Measures
- ▲ Non-compliance of Mitigation Measures but rectified by Gammon Construction Ltd
- Δ Deficiency of Mitigation Measures but rectified by Gammon Construction Ltd
- N/A Not Applicable in Reporting Period

Annex H

Noise Monitoring Results

Annex H Noise Monitoring Results

Daytime Noise Monitoring Results

NM6 Chancery Mansion

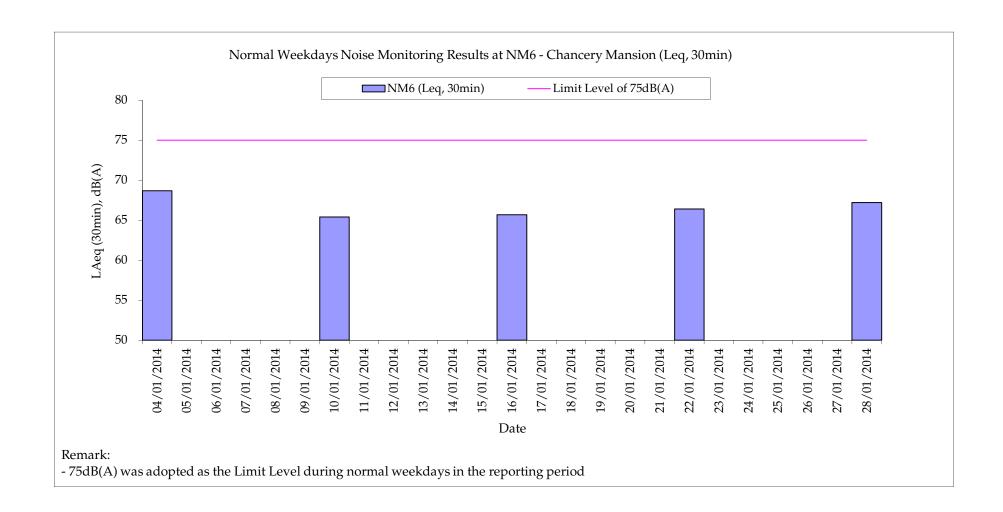
Date	Start Time	End Time	Weather	Noise level (dB(A)), 30 min			Major Construction Noise Source(s) Observed	Other Noise Source(s)	Remarks	Wind Speed (m/s)	Noise Meter Model / ID	Calibrator Model / ID
				Leq	L10	L90	, ,	Observed		(/		
04-Jan-14	9:42	10:12	Sunny	68.7	70.0	65.5	Crawler crane, excavation (within the project site)	Traffic Noise	-	0.3	RION- NL31 (S/N 00410224)	RION - NC73 (S/N 10786708)
10-Jan-14	13:38	14:08	Fine	65.4	67.0	62.9	Crawler crane, excavation, concreting (within the project site)	Traffic Noise	-	0.9	RION- NL31 (S/N 00410224)	RION - NC73 (S/N 10786708)
16-Jan-14	9:40	10:10	Sunny	65.7	67.8	62.8	Interior fitting, lifting (within the project site)	Traffic Noise	-	1.0	RION- NL31 (S/N 00410224)	RION - NC73 (S/N 10786708)
22-Jan-14	9:40	10:10	Sunny	66.4	68.1	63.8	Interior fitting (within the project site)	Traffic Noise	-	0.8	RION- NL31 (S/N 00410224)	RION - NC73 (S/N 10786708)
28-Jan-14	9:40	10:10	Sunny	67.2	68.7	64.9	Interior fitting (within the project site)	Traffic Noise	-	0.5	RION- NL31 (S/N 00410224)	RION - NC73 (S/N 10786708)
	Mi											

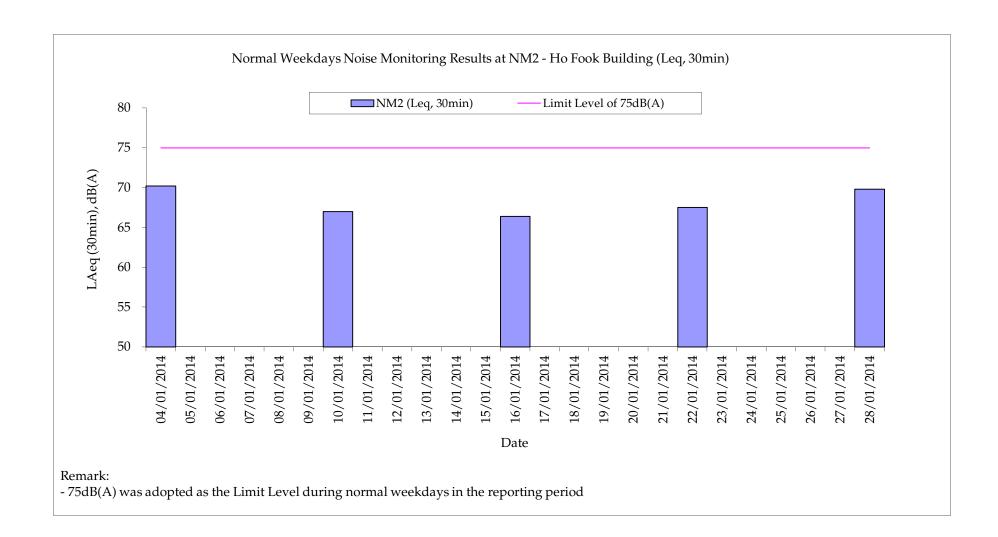
Max. 68.7

NM2 Ho Fook Building

Date	Start Time	End Time	Weather	Noise level (dB(A)), 30 min			Major Construction Noise	Other Noise	,	Wind Speed	Noise Meter	Calibrator
				Leq	L10	L90	Source(s) Observed	Source(s) Observed	Remarks	(m/s)	Model / ID	Model / ID
04-Jan-14	10:20	10:50	Sunny	70.2	71.9	65.8	Crawler crane, interior fitting (within the project site)	Traffic noise	-	0.5	RION- NL31 (S/N 00410224)	RION - NC73 (S/N 10786708)
10-Jan-14	14:15	14:45	Fine	67.0	69.5	63.2	Crawlier crane, concreting (within the project site)	Traffic Noise	-	1.0	RION- NL31 (S/N 00410224)	RION - NC73 (S/N 10786708)
16-Jan-14	10:17	10:47	Sunny	66.4	68.7	62.6	Interior fitting, lifting (within the project site)	Traffic Noise	-	1.0	RION- NL31 (S/N 00410224)	RION - NC73 (S/N 10786708)
22-Jan-14	10:18	10:48	Sunny	67.5	69.1	65.7	Interior fitting (within the project site)	Traffic Noise	-	0.8	RION- NL31 (S/N 00410224)	RION - NC73 (S/N 10786708)
28-Jan-14	10:17	10:47	Sunny	69.8	72.4	66.2	Interior fitting (within the project site)	Traffic Noise	-	0.5	RION- NL31 (S/N 00410224)	RION - NC73 (S/N 10786708)
			Min.	66.4								

Min. 66.4 Max. 70.2





Annex I

Construction Programme for the Project

Activity ID	Activity Description	Duration in Days	2011 J J A S O I	NDJFMAMJJ		3 JASONDJF	2014 MAMJJASON	2015 DJFMAMJJASONI	2016 DJFMAMJJASO	NE
GENERA	L		 	1 1 1 1 1 1 1		','','' 		1 1 1 1 1 1 1 1 1 1 1	1 1 1 1 1 1 1 1 1	111111
S110	PRECONSTRUCTION WORKS	592			PRECONS	TRUCTION WO	PRKS			1
EXISTING	BUILDINGS		1 1 1 1 1	1 1 1 1 1 1 1						Ī
160010	BLOCK 16 WORKSHOP & LAUNDRY (DEMOLITION WORKS)	198		BLOCK	16 WORKSHOP & LAU		TION WORKS)			1
180010	BLOCK 18/14 ANNEX/BLDG F/G/H/ (DEMOLITION WORKS)	149			/1¦4¦ANNEX/BLDG					i I
080010	BLOCK 08 ABLUTIONS BLOCK	731					BLOCK 08 ABL	UTIONS BLOCK		1
170005	BLOCK 17 F HALL	593					⊒BLOCK 17¦F HALI			i I
010005	BLOCK 01 POLICE HEADQUARTERS BLOCK	626					BLOCK 01 P	OLICE HEADQUARTERS	BLOCK	1
140005	BLOCK 14 D HALL	645	1 1 1 1 1	1 1 1 1 1 1 1			BĽOCK 1	4 D'HAĻL		1
120010	BLOCK 12 B HALL	341				вьоск 1	2 B HALL			1
110010	BLOCK 11 A HALL	311				BLOCK 11				i
100010	BLOCK 10 SUPERINTENDENT'S HOUSE	517					BLOCK 10 S	UPERINTENDENT'S HOU	JSE	1
130010	BLOCK 13 C HALL	517					BLOCK 13 C			i
060005	BLOCK 06 MARRIED SERGEANTS' QUARTERS	223					MARRIED SERGE			1
070005	BLOCK 07 SINGLE INSPECTORS' QUARTERS	225					7 SINGLE INSPEC			i
030005	BLOCK 03 BARRACK BLOCK	440					BLOCK 03 B	ARRACK BLOCK		1
020005	BLOCK 02 ARMOURY	425					BLOCK 02 A	RMOURY		İ
090005	BLOCK 09 CENTRAL MAGISTRACY	425					BLOCK 09 C	ENTRAL MAGISTRACY		1
150010	BLOCK 15 E HALL	304	1 1 1 1 1	1 1 1 1 1 1 1			BLOCK 15 E HAL	L		1
040005	BLOCK 04 MARRIED INSPECTORS' QUARTERS	349					BĻOCĶ ¢	4 MARRIED INSPECTOR	S QUARTERS	1
190005	BLOCK 19 BAUHINIA HOUSE	277					BLOCK 1	9 BAUHINIA HOUSE		i
050002	BLOCK 05 (DEMOLITION WORKS)	119					□BLO¢K 05 (DEMO	LITION WORKS)		1
OTHER W	VORKS		1 1 1 1	1 1 1 1 1 1 1						1
253110	REVETMENT WALL / U/G UTILITIES / ROAD WORKS	679	1 1 1 1 1				ļ.	REVETMENT WALL / U/G	UTILITIES / ROAD WO	RKS
NEW BUI	LDINGS									1
S200	OBW OLD BAILEY WING	1,097						OBW OLD BAILE	Y WING	1
S300	AW ARBUTHNOT WING	1,056						AW ARBUTHNOT	WING	1
	NT PLANTROOM AND SERVICES TRENCH								1	
202005	BASEMENT PLANTROOM / SERVICES TRENCH	588		1 1 1 1 1 1 1 1			BASEMENT P	LANTROOM!/SERVICES	TRENCH	1
	DTBRIDGE									I
2300125	PROPOSED FOOTBRIDGE	699			PROPOSEDIF	OOTBRIDGE				



CENTRAL POLICE STATION CONSERVATION AND REVITALIZATION
(MANAGEMENT CONTRACT)
CONSTRUCTION PROGRAMME
SUMMARY PROGRAMME

1		GCL / P / J3416 /SUM/CP01									
	Date	Revision	Checked	Approved							
	13NOV12	for EPD									
	04MAR13	revised									

Annex J

Tree Inspection Reports



Yan Wing (Hong Kong) Environment Management Limited

RECEIVED

-6 FEB 2014

香港 新界 沙頭角 新樓街 15號 二樓 No. 15, San Lau Street, 1/F., Sha Tau Kok, N.T., Hong Kong

通信地址 (Mail Address): 上水郵局信箱 八八九 號 (Sheung Shui Post Office Box 889)

Tel: 9776 1987, 2486 2317 Fax: 2482 4667 E-mail: yanwinghk@netvigator.com

Our Ref.: YW/TP/GAMMON/2014/01/1

28th January 2014

Gammon Construction Limited 28/F Devon House, TaiKoo Place 979 King's Road Hong Kong

Tel. 2516 8823 Fax.2516 6260

Attn: Mr. Cliff C.H. LEUNG, Mr. Ariel LUI

Dear Sirs,

Summary of Monthly Inspection Report for the Six Existing Trees at Central Police Station Compound for January 2014 (Contract Ref.: J3416/400.4/D00025)

Tree	Botanical	Date of	Overall Health Condition	
No.	Name	Inspection	Good/Fair/Poor	Remarks
Tree-5	Mangifera indica 芒果	2 nd Jan. 2014	Good	1.To add mulch at the planter.
Tree-6	Aleurites moluccana 石栗	2 nd Jan. 2014	Fair	1.To add mulch at the planter. 2.To add a small cordon zone round the tree.
Tree-7	Aleurites moluccana 石栗	2 nd Jan. 2014	Fair	1.To add mulch at the planter. 2.To add a small cordon zone round the tree.
Tree-8	Plumeria rubra 紅雞蛋花	2 nd Jan. 2014	Fair	1.To add mulch at the planter. 2.To add a small cordon zone round the tree.



True-9	Araucaria cunninghamia	2 nd Jan. 2014	Fair	1.To keep close monitoring on
	花旗杉			the sap flow.
				2.To add mulch at the planter.
				3.To add a small cordon zone
				round the tree.
Tree-11	Dracaena marginata	2 nd Jan. 2014	Fair	1.To add mulch at the planter.
	馬尾鐵			

Tree Inspection Reports and Tree Group Inspection Form (Form 1) are attached for your reference and record, please.

I should be much grateful if you could endorse the attached Invoice (No.1054) and fax it to my Office at 2482 4667. Thank you.

Yours faithfully

For and on behalf of

Yan Wing (HK) Environment Management Ltd.

(WONG Pak/Hay)

Contract Manager

FORM 1: TREE GROUP INSPECTION FORM 表格 1: 樹群檢查表格

General Information	基本資料								
Company 公司:		Constructio			me of Tree Inspec				LAU Man Chung
File Ref. 檔案編號:	YW/TP/GAMMON/2014/01/2 Name of Endorsement Officer 覆核人員姓名				人員姓名:	WONG Pak Hay			
Date of Inspection 巡查		anuary 2, 20		_					
Project/Contract No.合	门/ 二、任利用历行	· J34	16/400.4/D0002:	<u> </u>					
Location Information	位置資料								
Location 地點: Cen	tral Police St	ation Compo	und.		Nearby Utility Po	st No.	就近公用	設施編號:	
Location Types 地點類別:		Roadside	路旁				Community H	Iall / Centre 社	區會堂 / 中心
Address:									
(multiple answers allowed)		Exhibition	n Centre 展覽中心				Rain shelter /	pavilion 避雨马	氵 / 涼亭
可選多於一項 		View Poir	nt 觀景台			L	Sitting out are	a 休憩處	
		☐ Walking /	nature trail 行山徑	巠/自	然徑				
		Others (p.	lease specify)其他	(請說)	99)				 :
General Tree Informa	ation 基本標	木資料					* Delete as a	ppropriate	青把不合適的刪除
Main tree species in the gr		k. number	Range of tree		Overall health	Ove			ks (Any special tree
or minority tree species of			height (m)		condition		ctural		.g. dying/dead,
significant size 在群組內的主要樹種或植		of tree	該樹種高度範	[章]	整體健康狀況 (good, fair,	ı	dition 豊結構狀況		problem and structural soil condition
胸徑或高度或樹冠範圍較		or nec			poor		od, fair,	其他評語	Son condition
的樹種	該樹種	在群組內			好,良,差)	1 7	r好,良,	(樹木狀况)	列如:凋謝/枯樹/病蟲害
(Note 2)	的百份	比/數目*				差)		或結構問題	題;及泥土狀况)
Mangifera indica 芒果	17%,	1 No.	16M		GOOD	GO	OD	1.To add mu	alch at the planter.
Aleurites moluccana		2 Nos.	10-13M		FAIR	FAI	IR		ılch at the planter.
石栗 Plumeria rubra									mall cordon zone
紅雞蛋	花 17%	1 No.	7M		FAIR	FAI	IR .	200	mall cordon zone
								_	lose monitoring on the
Araucaria cunninghamia 花旗	17%	1 No.	13M		FAIR	FAI	IR	sap flow.	alch at the planter.
cummingnumiu 化膜	15								mall cordon zone
Dracaena	17%	1 No.	8M		FAIR	FAI	IR	1 To add mi	ılch at the planter.
marginata 馬尾		11.00	0.1.2					7,10 ddd 111	
Target 目標									
TARGET (people or pro				ure)	目標(因樹木倒場)	或枝似	條斷裂而受影	響的人或財產	彭
Does target exist? 目標:		x Yes 是	☐ No 否						
Can target be moved?能				否					
Can the use of site be re				Yes 是	Ŀ □ No 否				
Frequency of use of local				٦	Time Me 4.1.			tood year to	
☐ Occasional use 偶爾	使用 In	termittent us	se 間歇使用 <u>x</u>	Fre	equent use 經常使	用	Constan	it use 恆常使	用
Identification of Trees	s for Reme	dial Action	or Detailed	Tree	e Risk Assessm	ent			
識別下述樹木・以便採取原			對木風險評估				Lu		
Trees falling under the	_						Number of trees 樹木數量		ction or detailed tree risk assessment
樹木屬於以下任何一項或	多於一項類為	51)					DAY TO WAR	緩減措施す	或進行詳細樹木風險評估
(1) Trees on co	omplaint list	with structu	ıral or health pı	robler	ms		NII		
	,結構或健康		-						
					structure and hav	ving	NII		
unsatisfact	ory health or	structural c	onditions with	failu	re potential	_			
			場風險的樹木	(Note	<i>I)</i>				
	najor defect						NII		
	或健康問題的								
(4) Trees grow	ing in very	stressful site	conditions wit	h fail	ure potential		NII		OWNENT MAN

生長於非常擠壓環境而有倒塌風險的樹木 (Note 1)

Signature of Tree Inspection Officer
Signature of Endorsement Officer:

Name of Contractor

Date:

Yan Wing (HK) Environment Management Ltd.

ON WAY *

Note 1: If remedial action (such as pruning) undertaken cannot mitigate the potential risk of tree or branch failure, detailed tree risk assessment (using Form 2) should be carried out.

備註 1: 若風險緩減措施(如枝幹修剪)仍未能解決倒塌或杖條斷裂的骨在風險、應爲該樹進行詳細的樹木風險評估(表格 2)。
Note 2: Please read in conjunction with TMO's Guidelines on Tree Risk Assessment and Management Arrangement (Para 4.3. refers.)

28-1-2014

備註 2: 請參閱樹木管理辨事處的樹木風險評估安排及管理指引(第 4.3 節)

Inspection Report for the 6 Existing Trees at Central Police Station Compound

(Contract Ref. : J3416/400.4/D00025)

I. TREE NUMBER: Tree-5 Mangifera indica 芒果

II. BASIC INFORMATION:

Height (m)	16m	Crown spread (m)	18m
DBH (mm)	1000mm	Overall Health Condition	Good
		Good/Fair/Poor	
Date of Inspection	2 nd January 2014	Last Inspection Date	2 nd December 2013

III. COMMENTS:

- 1. Overall health condition of the tree is good.
- 2. Cleanliness of the planter is acceptable.
- 3. The site near the planter is clean and tidy.
- 4. The scaffold is still at site for renovation work.
- 5. The small cordon zone is in good order.
- 6. The crown is full of green and dense leaves.
- 7. Construction works are in progress outside the cordon zone.
- 8. The site outside the cordon zone is clean and tidy.

IV. RECOMMENDATIONS:

1. To add mulch at the planter.





Fig 2. Cleanliness of the planter is acceptable.



Fig. 3 The site near the planter is clean and tidy.





Fig. 4 The scaffold is still at site for renovation work.



Fig. 5 The small cordon zone is in good order.





Fig. 6 Appropriate notice displays in front of the small cordon zone.



Fig. 7 Health condition of the trunk is good.





Fig. 8 The crown is full of green and dense leaves.



Fig. 9 The store-room near Tree-5 is clean and tidy.





Fig. 10 Construction works are in progress outside the cordon zone.



Fig. 11 The site outside the cordon zone is clean and tidy.





Overall view of Tree-5 during inspection on 2nd January 2014 Fig. 12

Signature of Inspection Officer : (Mr. LAU Man-chung, ISA CA-HK0050A)

Signature of Endorsement Officer : (Mr. WONG Pak-hay, Contract Manager)

Name of Contractor:

Dated this:

Yan Wing (HK) Environment Management Ltd.

28th January 2014.



Inspection Report for the 6 Existing Trees at Central Police Station Compound

(Contract Ref.: J3416/400.4/D00025)

I. TREEE NUMBER: Tree-6 Aleurites moluccana 石栗

II. BASIC INFORMATION:

Height (m)	10m	Crown spread (m)	10m
DBH (mm)	510mm	Overall Health Condition	Fair
		Good/Fair/Poor	
Date of Inspection	2 nd January 2014	Last Inspection Date	2 nd December 2013

III. COMMENTS:

- 1. Overall health condition of the tree is fair.
- 2. The planter is clean and tidy.
- 3. Heaps of large construction materials are placed near the tree.
- 4. The crown is full of green and dense leaves.
- 5. Construction works are in progress outside the cordon zone.
- 6. The site outside the cordon zone is clean and tidy.

IV. RECOMMENDATIONS:

- 1. To add mulch at the planter.
- 2. To add a small cordon zone (similar to Tree-5) round the tree.





Fig 2. The planter is clean and tidy.



Fig. 3 Heaps of large construction materials are placed near the tree.





Fig. 4 Health condition of the lower branches are good.



Fig. 5 Health condition of the upper branches are also good.





Fig. 6 The crown of Tree-6 is full of green and dense leaves.



Fig. 7 Front view of Tree-6 during inspection on 2nd January 2014.






Fig. 8 Construction works are in progress outside the cordon zone.



Fig. 9 The site outside the cordon zone is clean and tidy.







Signature of Inspection Officer : (Mr. LAU Man-chung, ISA CA-HK0050A)

Signature of Endorsement Officer : (Mr. WONG Pak-hay, Contract Manager)

Name of Contractor:

Dated this:

Yan Wing (HK) Environment Management Ltd.

28th January 2014



Inspection Report for the 6 Existing Trees at Central Police Station Compound

(Contract Ref.: J3416/400.4/D00025)

I. TREEE NUMBER: Tree-7 Aleurites moluccana 石栗

II. BASIC INFORMATION:

Height (m)	13m	Crown spread (m)	12m
DBH (mm)	650mm	Overall Health Condition	Fair
		Good/Fair/Poor	
Date of Inspection	2 nd January 2014	Last Inspection Date	2 nd December 2013

III. COMMENTS:

- 1. Overall health condition of the tree is fair.
- 2. The planter is clean and tidy.
- 3. Heaps of large construction materials are placed near the tree.
- 4. Health condition of the main trunk is good
- 5. The crown is full of green and dense leaves.
- 6. Construction works are in progress outside the cordon zone.

IV. RECOMMENDATIONS:

- 1. To add mulch at the planter.
- 2. To add a small cordon zone (similar to Tree-5) round the tree.

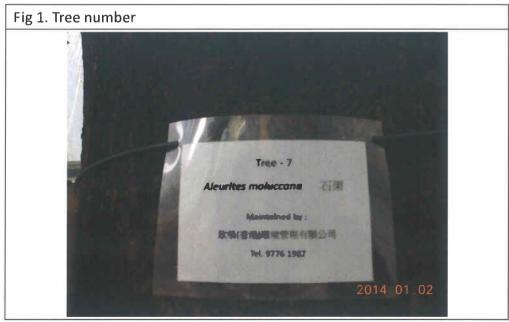




Fig 2. The planter is clean and tidy.



Fig. 3 Heaps of large construction materials are placed near Tree-7.





Fig. 4 Health condition of the main trunk is good.



Fig. 5 The crown is full of green and dense leaves.





Fig. 6 Front view of Tree-7 during inspection on 2nd January 2014.



Fig. 7 Appropriate notice displays in front of the cordon zone.





Fig. 8 The site outside the cordon zone is clean and tidy.





Fig. 9 Construction works are in progress outside the cordon zone.

Tree-7





Signature of Inspection Officer: (Mr. Lau Man-chung, ISA CA–HK0045A)
Signature of Endorsement Officer: (Mr. WONG Pak-hay, Contract Manager)

Name of Contractor:

Dated this:

Yan Wing (HK) Environment Management Ltd.

28th January 2014



Inspection Report for the 6 Existing Trees at Central Police Station Compound

(Contract Ref.: J3416/400.4/D00025)

I. TREEE NUMBER: Tree-8 Plumeria rubra 紅雞蛋花

II. BASIC INFORMATION:

Height (m)	7m	Crown spread (m)	9m
DBH (mm)	430mm	Overall Health Condition	Fair
		Good/Fair/Poor	
Date of Inspection	2 nd January 2014	Last Inspection Date	2 nd December 2013

III. COMMENTS:

- 1. Overall health condition of the tree is fair.
- 2. The planter is clean and tidy.
- 3. Heaps of large construction materials are placed near the tree.
- 4. Leaves of the tree become sparse.
- 5. The site outside the cordon zone is clean and tidy.

IV. RECOMMENDATIONS:

- 1. To add mulch at the planter.
- 2. To add a small cordon zone (similar to Tree-5) round the tree.

Fig 1. Tree number

Tree - 8

Plumeria rucco

2014.01.02



Fig 2. The planter is clean and tidy.



Fig. 3 Heaps of large construction materials are placed near Tree-8.



Fig. 4 As winter has come, leaves of Tree-8 become sparse.



Fig. 5 Health condition of the main trunk is fair.






Fig. 6 Construction work has commenced near Tree-8.



Fig. 7 The site outside the cordon zone is clean and tidy.



Fig. 8 Overall view of Tree-8 during inspection on 2nd January 2014.



Signature of Inspection Officer: (Mr. LAU Man-chung, ISA CA-HK0050A)

Signature of Endorsement Officer : (Mr. WONG Pak-hay, Contract Manager)

Name of Contractor:

Dated this:

Yan Wing (HK) Environment Management Ltd.

28th January 2014



Inspection Report for the 6 Existing Trees <u>at Central Police Station Compound</u>

(Contract Ref. : J3416/400.4/D00025)

I. TREEE NUMBER: Tree - 9 Araucaria cunninghamia 花旗杉

II. BASIC INFORMATION:

Height (m)	13m	Crown spread (m)	5m
DBH (mm)	230mm	Overall Health Condition	Fair
		Good/Fair/Poor	
Date of Inspection	2 nd January 2014	Last Inspection Date	2 nd December 2013

III. COMMENTS:

- 1. Overall health condition of the tree is fair.
- 2. The planter is clean and tidy.
- 3. Heaps of large construction materials are placed near the tree.
- 4. Sap flow appears again at the time of inspection.
- 5. Newly grown and vigorous branches/leaves appear on the tree.

IV. RECOMMENDATIONS:

- 1. To keep close monitoring on the sap flow in the coming inspections.
- 2. To add mulch at the planter.
- 3. To add a small cordon zone (similar to Tree-5) round the tree.

Fig 1. Tree number

Tree - 9

Aroucaria cunninghamia

Malmahad by

Tel. 9776 1987



Fig 2. The planter is clean and tidy.



Fig. 3 Cleanliness of the site near the tree is acceptable.



Fig. 4 Heaps of large construction materials are placed near the tree.



Fig. 5 Sap flow appears again at the time of inspection.





Fig. 6 Health condition of the main trunk is in between fair and poor.



Fig. 7 Newly grown and vigorous branches/leaves appear on the tree.





Fig. 8 Health condition of the upper trunk is fair.




Fig. 9 The site outside the cordon zone is clean and tidy.





Fig. 10 Overall view of Tree-9 during inspection on 2nd January 2014.



Signature of Inspection Officer: (Mr. LAU Man-chung, ISA CA-HK0050A)

(Mr. LAU Man-chung, ISA CA-HKUUSUA)

Signature of Endorsement Officer: (Mr. WONG Pak-hay, Contract Manager)

Name of Contractor:

Dated this:

Yan Wing (HK) Environment Management Ltd.

28th January 2014



Inspection Report for the 6 Existing Trees at Central Police Station Compound

(Contract Ref. : J3416/400.4/D00025)

I. TREEE NUMBER: Tree -11 Dracaena marginata 馬尾鐵

II. BASIC INFORMATION:

Height (m)	8m	Crown spread (m)	2m
DBH (mm)	170mm	Overall Health Condition	Fair
		Good/Fair/Poor	
Date of Inspection	2 nd January 2014	Last Inspection Date	2 nd December 2013

III. COMMENTS:

- 1. Overall health condition of the tree is fair.
- 2. Cleanliness of the planter is acceptable.
- 3. The site near the tree is clean and tidy.
- 4. Health condition of the trunk is good.
- 5. The crown of the tree is full of green and vigorous leaves.
- 6. The site outside the cordon zone is clean and tidy.

IV. RECOMMENDATIONS:

1. To add mulch at the planter.





Fig. 2 Cleanliness of the planter is acceptable.



Fig. 3 The site near the tree is clean and tidy.





Fig. 4 A small cordon zone is set up to protect the tree.



Fig. 5 Appropriate notice displays in front of the small cordon zone.





Fig. 6 The scaffold is still at site for renovation work.



Fig. 7 Health condition of the trunk is good.





Fig. 8 The crown of Tree-11 is full of green and vigorous leaves.



Fig. 9 The site outside the cordon zone is clean and tidy.








Fig. 10 Overall view of Tree-11 during inspection on 2nd January 2014.

Signature of Inspection Officer: (Mr. LAU Man-chung, ISA CA-HK0050A)

Signature of Endorsement Officer : (Mr. WONG Pak-hay, Contract Manager)

Name of Contractor:

Dated this:

Yan Wing (HK) Environment Management Ltd.

28th January 2014



Annex K

Environmental Complaint, Environmental Summons and Prosecution Log

Annex K Cumulative Complaint and Summons/Prosecutions Log

Reporting Month	Number of Complaints in Reporting Month	Number of Summons/Prosecutions in Reporting Month
November 2011	0	0
December 2011	0	0
January 2012	0	0
February 2012	0	0
March 2012	4	0
April 2012	0	0
May 2012	0	0
June 2012	2	0
July 2012	1	0
August 2012	0	0
September 2012	0	0
October 2012	0	0
November 2012	2	0
December 2012	0	0
January 2013	0	0
February 2013	1	0
March 2013	1	0
April 2013	0	0

Reporting Month	Number of Complaints in Reporting Month	Number of Summons/Prosecutions in Reporting Month
May 2013	0	0
June 2013	0	0
July 2013	0	0
August 2013	0	0
September 2013	0	0
October 2013	0	0
November 2013	0	0
December 2013	0	0
January 2014	2	0
Overall Total	13	0









Central Police Station Conservation and Revitalisation Project



COMPLAINT INVESTIGATION REPORT

Basic Information of Complaint

Log Number:	2014/01/001
Date of Complaint Received	14 January 2014
Location of Complaint	Project Site
Nature of Complaint	Noise nuisance
Complaint Received by	Hong Kong Jockey Club
Complainant	Ms. Annie Cheung

Details of Complaint

An email complaint on noise nuisance was transferred to HKJC by Home Affairs Department. GCL subsequently received the complaint from HKJC on 14 January 2014. The complainant, a neighbourhood resident, mentioned that noise generated from daily construction activities was disturbing. Additionally, she complained about noise nuisance from piling works on Saturday afternoons, loud conversations from construction workers and occasional night works.

Investigation Report

- All daytime construction activities are being carried out between 0700 to 1900 hours on normal weekdays (ie, Monday to Saturday).
- According to the Contractor, all piling works were completed on 4 October 2013 and no piling works were conducted.
 Piling rigs have been demobilized at night-time on 9-11 December 2013 and 7 January 2014. Construction noise permits
 (CNPs) (GW-RS1110-13 and GW-RS1205-13) were obtained from the EPD for the demobilization of piling rigs.
- 3. It is understood that piling works is being conducted at a nearby construction site at 18 Staunton Street which may be the piling work noise perceived by the complainant.
- 4. According to the requirement of the Environmental Permit (EP) of the Project, regular daytime noise monitoring at designated noise monitoring stations should be conducted and the monitoring results showed compliance with the construction noise standard for the last four months.

Mitigation Measures and Follow-up Actions Recommended to Contractor

Further to the findings of investigation, the noise generated from the construction activities complies with the noise criteria and the works are carried out strictly following the necessary requirements specified in EIA, EM&A Manual, EMP, Method Statements, General and Particular Specifications of this Project. The Contractor will continue to follow these requirements. On 15 January 2014, the Contractor has notified all workers and operation supervisor of the complaint and reminded them to minimise the potential noise generated as much as possible during any work activities and to keep the conversation noise level down at all times. Notices were also put on site entrances and workers rest areas on 15 January 2014 as a reminder to workers to avoid engaging in loud conversations.

Date of File Closed	Date	of Fi	e Cl	osed	
---------------------	------	-------	------	------	--

21 January 2014

Approved by:

ET Leader

IEC

JCCPS's Representative Rocco Design Architect's Representative

(Name: Winnie Ko) Date: 21 January 2014 (Name: Sharifah Or)

Date:22 January 2014

Date: 22 Van 2014

(Name:

Date:

Gammon's Representative

(Name: CUPT LEUN

ate: 2014. 01.77









Central Police Station Conservation and Revitalisation Project



COMPLAINT INVESTIGATION REPORT

Basic Information of Complaint

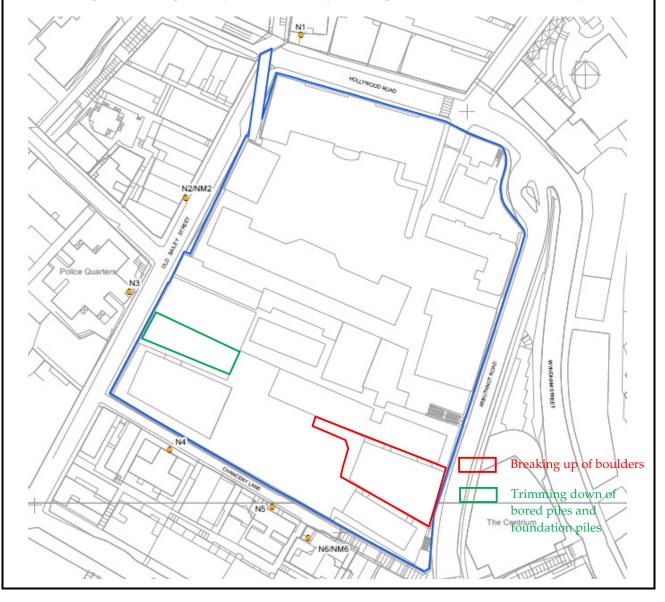
Log Number:	2014/01/002
Date of Complaint Received	17 January 2014
Location of Complaint	Project Site
Nature of Complaint	Noise nuisance
Complaint Received by	Hong Kong Jockey Club
Complainant	Mr. Michael Chugani

Details of Complaint

An email complaint on noise nuisance was received by HKJC and transferred to GCL on 17 January 2014. The complainant mentioned the digging up works at Victoria Prison has been causing deafening noise for weeks. He also complained the lengthy construction period of the site.

Investigation Report

- 1. All construction activities are being carried out between 0700 to 1900 hours on normal weekdays (ie, Monday to Saturday).
- 2. According to the Contractor, the loud noise mentioned by the complainant may be related to the trimming down of the bored piles and foundation piles for the construction of the capping beam at Old Bailey Wing, and the breaking up of the boulders during excavation at and near Arbuthnot Wing. These work activities commenced in December 2013 and are expected to be completed in February 2014. The mentioned work activities are shown in the figure below.
- 3. According to the requirement of the Environmental Permit (EP) of the Project, regular daytime noise monitoring at designated noise monitoring stations (NM2 and NM6) should be conducted and the monitoring results showed compliance with the construction noise standard. The designated noise monitoring stations are shown in the figure below.
- 4. HKJC replied to the complainant by email on 17 January 2014 to explain the construction status of the Project.



Mitigation Measures and Follow-up Actions Recommended to Contractor

Further to the findings of investigation, the noise generated from the construction activities complies with the noise criteria and the works are carried out strictly following the necessary requirements specified in EIA, EM&A Manual, EMP, Method Statements, General and Particular Specifications of this Project. The Contractor will continue to follow these requirements. On 17 January 2014, the Contractor has notified all workers and operation supervisor of the complaint and reminded them to minimise the potential noise generated as much as possible during any work activities. In particular, the Contractor has been reminded to provide acoustic curtain, where applicable, to the handheld mechanical equipment and properly install noise barriers during major construction activities in the future.

Date of File Closed:

30 January 2014

Approved by:

ET Leader

IEC

JCCPS's

Representative

Rocco Design Architect's

Representative

(Name: Winnie Ko) Date: 30 January 2014

(Name: Sharifah Or)

Date: 10 February 2014

Gammon's Representative

Date: 2014. 02. 06

3

Annex L

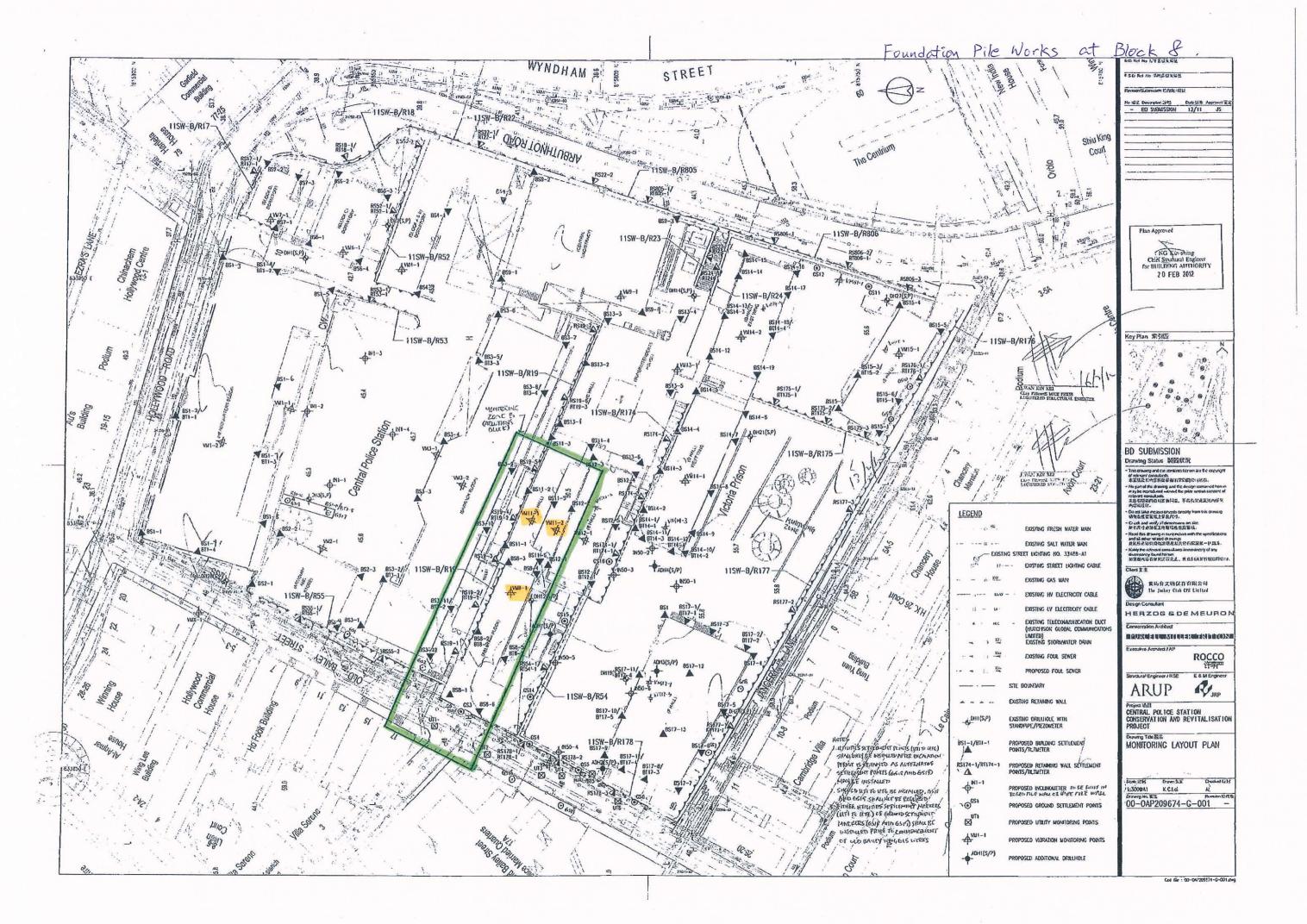
Records of Vibration Monitoring for Piling works





Gammon Vibration Monitoring Record (Jan)

	Parade Ground						
Point	VM1-1 VM1-2 VM2-1 VM3-1 VN						
Date	mm/s	mm/s	mm/s	mm/s	mm/s		
01-Jan-14			Holiday				
02-Jan-14	0.258	0.113	0.098	0.203	0.268		
03-Jan-14	0.091	0.121	0.112	0.237	0.147		
04-Jan-14	0.220	0.310	0.105	0.278	0.196		
05-Jan-14			Sunday				
06-Jan-14	0.086	0.100	0.086	0.143	0.243		
07-Jan-14	0.087	0.306	0.147	0.414	0.225		
08-Jan-14	0.125	0.182	0.125	0.192	0.113		
09-Jan-14	0.163	0.156	0.091	0.125	0.169		
10-Jan-14	0.144	0.129	0.128	0.087	0.227		
11-Jan-14	0.817	0.216	0.091	0.103	0.163		
12-Jan-14			Sunday		•		
13-Jan-14	0.098	0.094	0.125	0.095	0.248		
14-Jan-14	0.113	0.128	0.117	0.091	0.086		
15-Jan-14	0.097	0.144	0.128	0.113	0.116		
16-Jan-14	0.191	0.129	0.093	0.086	0.097		
17-Jan-14	0.163	0.209	0.147	0.182	0.209		
18-Jan-14	0.132	0.212	0.217 0.093		0.128		
19-Jan-14		•	Sunday	•			
20-Jan-14	0.146	0.143	0.117	0.131	0.087		
21-Jan-14	0.130	0.131	0.217	0.241	0.157		
22-Jan-14	0.144	0.142	0.178	0.116	0.102		
23-Jan-14	0.108	0.137	0.098	0.121	0.137		
24-Jan-14	0.091	0.174	0.093	0.117	0.086		
25-Jan-14	0.128	0.129	0.208	0.097	0.223		
26-Jan-14			Sunday				
27-Jan-14	0.404	0.116	0.143	0.579	0.414		
28-Jan-14	0.197	0.140	0.272	0.160	0.100		
29-Jan-14	0.092	0.081	0.097	0.081	0.124		
30-Jan-14			Site Closed				
31-Jan-14			Holiday				





Monitoring Check Pts.	Trigger Levels				
1.10	Alert level	Alarm level	Action level		
Vibrating Monitoring	2mm/s	2.5mm/s	3mm/s		
#Vibration at largest span of highest Structural level	5.0mm/s	6.0mm/s	7.5mm/s		

(Block 8 Foundation)

Project Title: Central Police Station Conservation & Revitalization Project No: WP201 29-Dec-20				roject Title: Central Police Station Conservation & Revitalization		29-Dec-2013	to	11-Jan-2014		
POINT		VM 8-1	VM 11-1#	VM11-2						
DATE	PD/(m)	mm/s	mm/s	mm/s						
19-Jun-2012 (Initial)	0.56	0.13	0.19						
29-Dec-2013						Sunday				
30-Dec-2013		0.00	0.00	0.00		•				
31-Dec-2013		0.00	0.00	0.00						
01-Jan-2014					Pub	olic Holiday				
02-Jan-2014		0.00	0.00	0.00						
03-Jan-2014		0.00	0.00	0.00						
04-Jan-2014		0.00	0.00	0.00						
05-Jan-2014			-		-	Sunday	•	•	•	
06-Jan-2014		0.00	0.00	0.00						
07-Jan-2014		0.00	0.00	0.00					_	
08-Jan-2014		0.00	0.00	0.00						
09-Jan-2014		0.00	0.00	0.00					_	
10-Jan-2014		0.00	0.00	0.00					_	
11-Jan-2014		0.00	0.00	0.00						

Monitoring Check Pts. Trigger Levels Alert level Alarm level Action level Vibrating Monitoring 2mm/s 2.5mm/s 3mm/s

5.0mm/s

(Block 8 Foundation)

6.0mm/s

7.5mm/s

Vibration Record

highest Structural level

Project Title: Central Police Station Conservation & Revitalization		Project No: WP201	Project No: WP201 12-Jan-2014 to					
POINT		VM8-1	VM 11-1#	VM11-2				
DATE	PD/(m)	mm/s	mm/s	mm/s				
19-Jun-2012 (I	Initial)	0.56	0.13	0.19				
12-Jan-2014					Sunday			
13-Jan-2014		0.00	0.00	0.00				
14-Jan-2014		0.00	0.00	0.00				
15-Jan-2014		0.00	0.00	0.00				
16-Jan-2014		0.00	0.00	0.00				
17-Jan-2014		0.00	0.00	0.00				
18-Jan-2014		0.00	0.00	0.00				
19-Jan-2014					Sunday			
20-Jan-2014		0.00	0.00	0.00				
21-Jan-2014		0.00	0.00	0.00				
22-Jan-2014		0.51	0.18	0.15				
23-Jan-2014		0.44	0.15	0.20			-	
24-Jan-2014		0.43	0.21	0.18			-	
25-Jan-2014		0.48	0.23	0.17			-	



(Block 8 Foundation)

Monitoring Check Pts.	Trigger Levels					
	Alert level	Alarm level	Action level			
Vibrating Monitoring	2mm/s	2.5mm/s	3mm/s			
#Vibration at largest span of highest Structural level	5.0mm/s	6.0mm/s	7.5mm/s			

Project Title: 0	Project Title: Central Police Station Conservation & Revitalization		n Project No: WP201 26-Jan-2014 to			8-Feb-2014				
POINT		VM8-1	VM11-1#	VM11-2						
DATE	PD/(m)	mm/s	mm/s	mm/s						
19-Jun-2012 (I	Initial)	0.56	0.13	0.19						
26-Jan-2014						Sunday	-	_		
27-Jan-2014		0.46	0.28	0.15						
28-Jan-2014		0.44	0.31	0.16						
29-Jan-2014		0.43	0.35	0.19						
30-Jan-2014						Holiday				
31-Jan-2014					Pul	blic Holiday				
1-Feb-2014					Pul	blic Holiday				
2-Feb-2014						Sunday				
3-Feb-2014					Pul	blic Holiday				
4-Feb-2014		0.42	0.32	0.18						
5-Feb-2014		0.43	0.34	0.19						
6-Feb-2014										
7-Feb-2014										
8-Feb-2014										

Mini-piles with post-pressurized grout in CDG and Steel Shear H-piles at Block 1, STREET 11SW-B/R18 11SW-B/R17-Shill King The Centrium CONT 11SW-B/R806 11SW-B/R23-11SW-B/R52 NG Kun-shing Chief Stractoral Engineer for BUILIPHG AUTHORITY 11SW-B/R24 W 1 9 MAR 2012 11SW-B/R53 11SW-B/R19-11SW-B/R174 11SW-B/R175-BD SUBMISSION wing Status 罗斯状识 LEGEND · 的文字是是是是一个一个一个一个 Chara and valify of altremones on sa 有有尺寸必能加工地指揮者非為資訊 STREET LIGHTING NO. 33488-A1 853-2/ 11SW-B/R19-11SW-B/R177 11SW-B/R55 EXISTING LY ELECTRICITY CABLE HERZOG&DEMEURON EXISTING TELECOMMUNICATION DUCT (HIJTCHISON OF OBAL COMMUNICATIONS LAMITED) EXISTING STORMWATER DRAIN ROCCO 许学 EXISTING FOUL SEWER R. JRP ARUP Projec 項註 CENTRAL POLICE STATION CONSERVATION AND REVITALISATION PROJECT EXISTING DRILLHOLE WITH 11SW-B/R54 STANDPIPE/PIEZOMETER Drawing Tale 整体 MONITORING LAYOUT PLAN 11SW-B/R178 8 PROPOSED BUILDING SETTLEMENT POINTS/THUTMETER RS174-1/RT174-PROPOSED INCLINOMETER TO BE BUILT IN BORIED PILE WALL OR PIPE PILE WALL 1:300**0**A1 K.C.(a) MOIES

JULIES SETLEMENT POINTS (UTI TO UT6)
SHALL ONLY BE INSTALLED AFTER EXCONATION
PERMIT IS OBTAINED, AS ALTERNATIVE.
SETTLEMENT POINTS (ISS AND ISSI) MAY BE
INSTALLED.
SHOULD UTI TO UTI6 BE RESTALLED, ISSIB AND
ISSID SHALL NOT BE REQUIRED.
JETHER UTILITIES SETTLEMENT MARKETS (UTI TO
UT6) OR GROUND SETTLEMENT MARKETS (UTI TO
UT6) OR GROUND SETTLEMENT MARKETS (USI TO
COMMENCEMENT OF OLD BALLEY WHICE ELS
WORKS. 00-0AP209674-G-001 PROPOSED GROUND SETTLEMENT POINTS PROPOSED UTILITY MONITORING POINTS PROPOSED VIBRATION MONITORING POINTS MONITORING ZONE A PROPOSED ADDITIONAL DESELHOLE

,		,			
Trigger Levels					
Alert level	Alarm level	Action level			
2mm/s	2.5mm/s	3mm/s			
5.0mm/s	6.0mm/s	7.5mm/s			
	2mm/s	Alert level Alarm level 2mm/s 2.5mm/s			

(Block 17 Foundation Works)

Project Title: Co	entral Pol	ice Station Co	onservation & R	evitalization	Project No: WP201		22-Dec-2013	to	4-Jan-2014	
POINT		VM17-1	VM17-3 #							
DATE	PD/(m)	mm/s	mm/s							
19-Jun-2012 (In	nitial)	0.13	0.37							
Surveying Date										
22-Dec-2013				·	Sunday					
23-Dec-2013		0.00	0.00							
24-Dec-2013		0.00	0.00							
25-Dec-2013	,			•	Public Holiday	•				
26-Dec-2013					Public Holiday					
27-Dec-2013		0.00	0.00							
28-Dec-2013		0.00	0.00							
29-Dec-2013					Sunday					
30-Dec-2013		0.00	0.00							
31-Dec-2013		0.00	0.00							
1-Jan-2014					Public Holiday					
2-Jan-2014		0.00	0.00							
3-Jan-2014		0.00	0.00							
4-Jan-2014		0.00	0.00							
Remark										

	(Block 17 Fou	undation Works)				
Monitoring Check Pts.		Trigger Levels					
Monitoring Check Pts.	Alert level	Alert level Alarm level					
Vibration Monitoring	2mm/s	2.5mm/s	3mm/s				
# Vibration at largest span of	5.0mm/s	6.0mm/s	7.5mm/s				
highest Structural level	J.UIIIII/S	O.OHIIII/S					

Project Title: Co	entral Pol	ice Station C	onservation & l	Revitalization	Project No: WP201		5-Jan-2014	to	18-Jan-2014
POINT		VM17-1	VM17-3 #						
DATE	PD/(m)	mm/s	mm/s						
19-Jun-2012 (In	nitial)	0.13	0.37						
Surveying Date									
5-Jan-2014					Sunday				
6-Jan-2014		0.00	0.00						
7-Jan-2014		0.00	0.00						
8-Jan-2014		0.00	0.00						
9-Jan-2014		0.00	0.00						
10-Jan-2014		0.00	0.00						
11-Jan-2014		0.00	0.00						
12-Jan-2014					Sunday				
13-Jan-2014		0.00	0.00						
14-Jan-2014		0.00	0.00						
15-Jan-2014		0.00	0.00						
16-Jan-2014		0.00	0.00						
17-Jan-2014		0.00	0.00						
18-Jan-2014		0.00	0.00						
Remark									

(Block 17 Foundation Works)								
Monitoring Check Pts.		Trigger Levels						
Monitoring Check Fts.	Alert level	Alarm level	Action level					
Vibration Monitoring	2mm/s	2.5mm/s	3mm/s					
# Vibration at largest span of	5.0 mm/s	6.0 mm/s	7.5mm/s					
highest Structural level	5.011111/8	0.01111178						

Project Title: Co	entral Pol	ice Station C	onservation & I	Revitalization	Project No: WP201		19-Jan-2014	to	1-Feb-2014
POINT		VM17-1	VM17-3 #						
DATE	PD/(m)	mm/s	mm/s						
19-Jun-2012 (In	nitial)	0.13	0.37						
Surveying Date									
19-Jan-2014					Sunday				
20-Jan-2014		0.00	0.00						
21-Jan-2014		0.00	0.00						
22-Jan-2014		0.15	0.32						
23-Jan-2014		0.28	0.22						
24-Jan-2014		0.25	0.25						
25-Jan-2014		0.21	0.24						
26-Jan-2014					Sunday				
27-Jan-2014		0.24	0.19						
28-Jan-2014		0.22	0.21						
29-Jan-2014		0.26	0.25						
30-Jan-2014					Holiday				
31-Jan-2014		Public Holiday							
1-Feb-2014					Public Holiday	_			
Remark									

Bored Pile Walls / Pipe Pile Walls at Block 50 WYNDHAM & B.D. Ref. No. 原宇書標案編成 3/3053/11 (日に 17 & 5 b) (Hは)(5) STREET 11SW-B/R18 No.编集 Des No. 編集 Description 說明 Date 日期 Approved 宴
- BD SUBMISSION 12/11 JS 11SW-B/R22 A DA TONHTUBAA Shiu King The Centrium Court 11SW-B/R805 11SW-B/R806 11SW-B/R23 11SW-B/R52 Plan Approved RS53-17 RT53-17 NG Kin¹shing Chief Structural Engineer for BUILDING AUTHORITY 11SW-B/R24 BS14-13/2 PMH-4 20 FEB 2012 RS19-7 BS3-7 -11SW-B/R53 -11SW-B/R176 →IN1-3 BS3-5/ BT3-3 **★**VM13-1/ 11SW-B/R19 BS3-8/ BT3-4 11SW-B/R174 BS14-7 11SW-B/R175 BD SUBMISSION Drawing Status 製圖狀況 36.73 LEGEND 833900 E Do not take measurements 切勿直接從圖紙上量度尺寸 Check and verify all dimensions or site 所有尺寸必須在工地現場複查及署核。 EXISTING FRESH WATER MAIN and all other related drawings. 此圈抵必须與双格以明書及其它有關國紙一併閱讀。 EXISTING SALT WATER MAIN EXISTING STREET LIGHTING NO. 33488-A1 BS2-3 BS3-2/ 11SW-B/R19 EXISTING STREET LIGHTING CABLE 11SW-B/R177 署馬會文物保育有限公司 1SW-B/R55-30 RS177-2 BS17-BT17-EXISTING LV ELECTRICITY CABLE HERZOG & DE MEURON EXISTING TELECOMMUNICATION DUCT (HUTCHISON GLOBAL COMMUNICATIONS LIMITED)
EXISTING STORMWATER DRAIN ROCCO 许字严 ADH3(S/P) DH19(BS17-11/ PROPOSED FOUL SEWER E & M Engineer JRP SITE BOUNDARY ARUP 11SW-B/R54 EXISTING RETAINING WALL ryoped দুল CENTRAL POLICE STATION CONSERVATION AND REVITALISATION PROJECT → DH1 (S,P) UT: EXISTING DRILLHOLF WITH STANDPIPE/PIEZOMETER Drawing Title III & UT2 RS178−1/ ⊠ RS178−1/ BS1-1/BT1-1 PROPOSED BUILDING SETTLEMENT POINTS/TILTMETER MONITORING LAYOUT PLAN OEC 23 P 2:09 PROPOSED RETAINING WALL SETLEMENT POINTS/TILTMETER RS174-1/RT174-1 PERMIT IS CRITAINED AS ALTERNATIVE PERMIT IS CRITAINED AS ALTERNATIVE 1 **→**IN1-1 PERSONNES OBTAINED AS ALTERNATIVE SETTLEMENT FORMY (SELECTION OF SELECTION OF STATE OF SETTLEMENT AS AS AS OF SETTLEMENT AS AS AS OF SETTLEMENT HARRES SETTLEMENT HARRES SUIT TO 19 THE LOCAL AS SETTLEMENT HARRES SUIT TO 19 THE LOCAL ASSOCIATION OF SETTLEMENT HARRES SUIT TO 19 THE LOCAL ASSOCIATION OF SETTLEMENT HARRES SUIT TO 19 THE LOCAL ASSOCIATION OF SETTLEMENT HARRES SUIT TO 19 THE LOCAL ASSOCIATION OF SETTLEMENT HARRES SUIT TO 19 THE LOCAL ASSOCIATION OF SETTLEMENT HARRES SUIT TO 19 THE LOCAL ASSOCIATION OF SETTLEMENT HARRES SUIT TO 19 THE LOCAL ASSOCIATION OF SETTLEMENT HARRES SUIT TO 19 THE LOCAL ASSOCIATION OF SETTLEMENT HARRES SUIT TO 19 THE LOCAL ASSOCIATION OF SETTLEMENT HARRES SUIT TO 19 THE LOCAL ASSOCIATION OF SETTLEMENT HARRES SUIT TO 19 THE LOCAL ASSOCIATION OF SETTLEMENT HARRES SUIT TO 19 THE LOCAL ASSOCIATION OF SETTLEMENT HARRES SUIT TO 19 THE LOCAL ASSOCIATION OF SETTLEMENT HARRES SUIT TO 19 THE LOCAL ASSOCIATION OF SETTLEMENT HARRES SUIT TO 19 THE LOCAL ASSOCIATION OF SETTLEMENT HARRES SUIT TO 19 THE LOCAL ASSOCIATION OF SETTLEMENT HARRES SUIT TO 19 THE LOCAL ASSOCIATION OF SETTLEMENT HARRES SUIT TO 19 THE LOCAL ASSOCIATION OF SETTLEMENT HARRES SUIT TO 19 THE LOCAL ASSOCIATION OF SETTLEMENT HARRES SUIT TO 19 THE LOCAL ASSOCIATION OF SETTLEMENT HARRES SUIT TO 19 THE LOCAL ASSOCIATION OF SETTLEMENT HARRES SUIT TO 19 THE LOCAL ASSOCIATION OF SETTLEMENT HARRES SUIT TO 19 THE LOCAL ASSOCIATION OF SETTLEMENT HARRES SUIT TO 19 THE LOCAL ASSOCIATION OF SETTLEMENT HARRES SUIT TO 19 THE LOCAL ASSOCIATION OF SETTLEMENT HARRES SUIT TO 19 THE LOCAL ASSOCIATION OF SETTLEMENT HARRES SUIT TO 19 THE LOCAL ASSOCIATION OF SETTLEMENT HARRES SUIT TO 19 THE LOCAL ASSOCIATION OF SETTLEMENT HARRES SUIT TO 19 THE LOCAL ASSOCIATION OF SETTLEMENT HARRES SUIT TO 19 THE LOCAL ASSOCIATION OF SETTLEMENT HARRES SUIT TO 19 THE LOCAL ASSOCIATION OF SETTLEMENT HARRES SUIT TO 19 THE LOCAL ASSOCIATION OF SETTLEMENT HARRES SUIT TO 19 THE SETTLEMENT SUI PROPOSED INCLINOMETER TO BE BUILT IN BORED PILE OR FIPE PILE WALL K.C.Lai 1:300@A1 Ø^{GS1} Drawing No. 国状 00-0AP209674-G-001 PROPOSED GROUND SETTLEMENT POINTS 2011 UT1 Loon PROPOSED UTILITY MONITORING POINTS SETTINES WITH THE STETT LEMENT ATTENTY OF CUT BALLEY WING TO THE CONTROL OF CONTROL OF CONTROL OF CUT BALLEY WING TELS WEEKS **→**VM1−1 9817 PROPOSED VIBRATION MONITORING POINTS ACH1(S/P) PROPOSED ADDITIONAL DRILLHOLE



(Bored Pile Walls / Pipe Pile Walls at Block 50)

Monitoring Check Pts.	Trigger Levels					
Monitoring Check Fis.	Alert level	Alarm level	Action level			
Vibration Monitoring	2mm/s	2.5mm/s	3mm/s			
# Vibration at largest span of	5.0 mm/s	6.0 mm/s	7.5mm/s			
highest Structural level	3.0mm/s	0.011111173				

Project Title:	Central I	Police Station	Conservation of	& Revitalization	on	Project No: W	/P201	29-Dec-2013	to	11-Jan-2014
POINT		VM 8-1	VM11-1#	VM11-2	VM12-1#	VM12-2	VM14-3	VM17-1	VM17-2	VM17-3 #
DATE	PD/(m)	mm/s	mm/s	mm/s	mm/s	mm/s	mm/s	mm/s	mm/s	mm/s
19-Jun-2012 (Initial)	0.56	0.13	0.19	0.22	0.13	0.21	0.13	0.13	0.37
Surveying Date										
29-Dec-2013		Sunday								
30-Dec-2013		0.00	0.00	0.00	0.00	0.00	0.00	0.00	0.00	0.00
31-Dec-2013		0.00	0.00	0.00	0.00	0.00	0.00	0.00	0.00	0.00
1-Jan-2014					P	ublic Holiday				
2-Jan-2014		0.00	0.00	0.00	0.00	0.00	0.00	0.00	0.00	0.00
3-Jan-2014		0.00	0.00	0.00	0.00	0.00	0.00	0.00	0.00	0.00
4-Jan-2014		0.00	0.00	0.00	0.00	0.00	0.00	0.00	0.00	0.00
5-Jan-2014						Sunday				
6-Jan-2014		0.00	0.00	0.00	0.00	0.00	0.00	0.00	0.00	0.00
7-Jan-2014		0.00	0.00	0.00	0.00	0.00	0.00	0.00	0.00	0.00
8-Jan-2014		0.00	0.00	0.00	0.00	0.00	0.00	0.00	0.00	0.00
9-Jan-2014		0.00	0.00	0.00	0.00	0.00	0.00	0.00	0.00	0.00
10-Jan-2014		0.00	0.00	0.00	0.00	0.00	0.00	0.00	0.00	0.00
11-Jan-2014		0.00	0.00	0.00	0.00	0.00	0.00	0.00	0.00	0.00
Remark										



(Bored Pile Walls / Pipe Pile Walls at Block 50)

Monitoring Check Pts.	Trigger Levels					
Wolfitoring Check Fts.	Alert level	Alarm level	Action level			
Vibration Monitoring	2mm/s	2.5mm/s	3mm/s			
# Vibration at largest span of	5.0mm/s	6.0mm/s	7.5mm/s			
highest Structural level	5.0111111/8	0.0111111/8				

Project Title:	Central l	Police Station	Conservation	& Revitalization	on	Project No: W	P201	12-Jan-2014	to	25-Jan-201
POINT		VM8-1	VM11-1#	VM11-2	VM12-1#	VM12-2	VM14-3	VM17-1	VM17-2	VM17-3 #
DATE	PD/(m)	mm/s	mm/s	mm/s	mm/s	mm/s	mm/s	mm/s	mm/s	mm/s
19-Jun-2012 (Initial)	0.56	0.13	0.19	0.22	0.13	0.21	0.13	0.13	0.37
Surveying Date										
12-Jan-2014						Sunday				
13-Jan-2014		0.00	0.00	0.00	0.00	0.00	0.00	0.00	0.00	0.00
14-Jan-2014		0.00	0.00	0.00	0.00	0.00	0.00	0.00	0.00	0.00
15-Jan-2014		0.00	0.00	0.00	0.00	0.00	0.00	0.00	0.00	0.00
16-Jan-2014		0.00	0.00	0.00	0.00	0.00	0.00	0.00	0.00	0.00
17-Jan-2014		0.00	0.00	0.00	0.00	0.00	0.00	0.00	0.00	0.00
18-Jan-2014		0.00	0.00	0.00	0.00	0.00	0.00	0.00	0.00	0.00
19-Jan-2014						Sunday				
20-Jan-2014		0.00	0.00	0.00	0.00	0.00	0.00	0.00	0.00	0.00
21-Jan-2014		0.00	0.00	0.00	0.00	0.00	0.00	0.00	0.00	0.00
22-Jan-2014		0.51	0.18	0.15	0.24	0.16	0.24	0.15	0.16	0.32
23-Jan-2014		0.44	0.15	0.20	0.21	0.20	0.34	0.28	0.15	0.22
24-Jan-2014		0.43	0.21	0.18	0.26	0.22	0.31	0.25	0.17	0.25
25-Jan-2014		0.48	0.23	0.17	0.23	0.34	0.29	0.21	0.19	0.24
Remark										



(Bored Pile Walls / Pipe Pile Walls at Block 50)

Monitoring Check Pts.	Trigger Levels					
Monitoring Check Fts.	Alert level	Alarm level	Action level			
Vibration Monitoring	2mm/s	2.5mm/s	3mm/s			
# Vibration at largest span of	5.0mm/s	6.0mm/s	7.5mm/s			
highest Structural level	5.011111/8	0.011111/8				

Project Title:	Γitle: Central Police Station Conservation & Revitalization						Project No: WP201 26-Jan-		to	8-Feb-2014
POINT		VM8-1 VM11-1# VM11-2 VM12-1# VM12-2 VM14-3 VM17-1 VM17-2							VM17-3 #	
DATE	PD/(m)	mm/s	mm/s	mm/s	mm/s	mm/s	mm/s	mm/s	mm/s	mm/s
19-Jun-2012	(Initial)	0.56	0.13	0.19	0.22	0.13	0.21	0.13	0.13	0.37
Surveying Date										
26-Jan-2014										
27-Jan-2014		0.46	0.28	0.15	0.25	0.26	0.36	0.24	0.19	0.19
28-Jan-2014		0.44	0.31	0.16	0.21	0.24	0.38	0.22	0.16	0.21
29-Jan-2014		0.43	0.35	0.19	0.28	0.26	0.35	0.26	0.18	0.25
30-Jan-2014	4 Holiday									
31-Jan-2014					Pt	ublic Holiday				
1-Feb-2014					Pt	ublic Holiday				
2-Feb-2014						Sunday				
3-Feb-2014					Pt	ublic Holiday				
4-Feb-2014		0.42	0.32	0.18	0.25	0.27	0.35	0.21	0.17	0.22
5-Feb-2014		0.43	0.34	0.19	0.29	0.21	0.34	0.28	0.19	0.25
6-Feb-2014										
7-Feb-2014										
8-Feb-2014										
Remark										

Shaft Granted Pre-boved H-piles at Block 51 (Arbithnot Wing) WYNDHAM & STREET 11SW-B/R18 11SW-B/R22 BO SUBMISSION (50) 12/1
BO SUBMISSION (01) 03/1:
BO SUBMISSION (01) 03/1:
BO SUBMISSION (17) 03/1:
BO SUBMISSION RV BATCH 1 03/1:
FOR INFROMATION (50) 03/1: 11SW-B/R17-Shiu King The Centrium Court 11SW-B/R23-115W-B/R52 Chief Streetural Engineer for BUILDING AUTRORITY -11SW-B/R24 W BS13-4 13 JUL 2012 - 11SW-B/R53 -11SW-8/R176 ₩13-1/ 11SW-B/R19-B\$1-14 853-8/ 813-4 11SW-B/R174-MONITORING ZONE A 11SW-B/R175-BD SUBMISSION Drawing Status 製腦狀況 Do not take measure/cents o 切的直接位额统上偏径尺寸。 Chock and verify 20 corrections on th 所有尺寸必須在工地批學資金以棄紙 Read this displayed on computation was used at other related displaying.

企業就分享其他近郊者及其它有新疆以一切阅读。 EXISTING SALT WATER WAIN EXISTING STREET LICHTING NO. 33488-AT 11SW-8/R19 11SW-B/R177-EXISTING STREET LIGHTING CABLE 要馬會支票部分有限公司 EXISTING TELECOMMUNICATION DUCT **最終終於國際首都於2016年11月2日** 17月2日 EXISTING FOUL SEWER ROCCO DH19(BS17-11) JRP ARUP EXISTING RETAINING WALL Project WE CENTRAL POLICE STATION CONSERVATION AND REVITALISATION PROJECT 11SW-B/R54 Drawing Tale M.E.
MONITORING LAYOUT PLAN BS1-1/BI1-1 PROPOSED BUILDING SETTLEMENT POINTS/TICTMETER RS174-1/RT174-1 PROPOSED RETAINING WALL SETTLEMENT POINTS/TILTMETER 1:3008A1 K.C.L.cs AL Frankrig No. 36th C.C.L.cs AL Frankrig No. 36 PROPOSED GROUND SETTLEMENT POINTS ₩ W PROPOSED UTILITY MONITORING POINTS 2,4 **₩**1-1 PROPOSED VIBRATION MONITORING POINTS CHAPTER ERAC YORY PROPOSED ADDITIONAL ORILLHOLE Motore Participal county Within

₩₩ 恆誠建築工程有限公司

Win Win Way Construction Company Ltd.

(Shaft Grouted Pre-bored H-piles at Block 51)

Manitonina Chaole Dto	Trigger Levels				
Monitoring Check Pts.	Alert level	Alarm level	Action level		
Vibrating Monitoring	2mm/s	2.5mm/s	3mm/s		

Project Title: Central Police Station Conservation & Revitalization			Project No: WP201	22-Dec-2013	to	4-Jan-2014			
POINT	VM14-4 VM15-2 VM51-1			VM51-1					
DATE	PD/(m)	mm/s	mm/s	mm/s					
03-Dec-2012 ((Initial)	0.14	0.21	0.3					
22-Dec-2013					Sunday				
23-Dec-2013		0.00	0.00	0.00					
24-Dec-2013		0.00	0.00	0.00					
25-Dec-2013		Public Holiday							
26-Dec-2013					Public Holiday				
27-Dec-2013		0.00	0.00	0.00					
28-Dec-2013		0.00	0.00	0.00					
29-Dec-2013				,	Sunday				
30-Dec-2013		0.00	0.00	0.00					
31-Dec-2013		0.00	0.00	0.00					
1-Jan-2014		Public Holiday							
2-Jan-2014		0.00	0.00	0.00					
3-Jan-2014		0.00	0.00	0.00					
4-Jan-2014		0.00	0.00	0.00					
Remarks									

(Shaft Grouted Pre-bored H-piles at Block 51)

WW	恆誠建築工程有限公司
Win Wir	Way Construction Company Ltd.

Manitanina Chash Dts	Trigger Levels					
Monitoring Check Pts.	Alert level	Alarm level	Action level			
Vibrating Monitoring	2mm/s	2.5mm/s	3mm/s			

Vibration Record

Project Title: Central Police Station Conservation & Revitalization			Project No: WP	201	5-Jan-2014	to	18-Jan-2014		
POINT		VM14-4	VM 15-2	VM 51-1					
DATE	PD/(m)	mm/s	mm/s	mm/s					
03-Dec-2012	(Initial)	0.14	0.21	0.3					
5-Jan-2014					Sunday				
6-Jan-2014		0.00	0.00	0.00					
7-Jan-2014		0.00	0.00	0.00					
8-Jan-2014		0.00	0.00	0.00					
9-Jan-2014		0.00	0.00	0.00					
10-Jan-2014		0.00	0.00	0.00					
11-Jan-2014		0.00	0.00	0.00					
12-Jan-2014					Sunday				
13-Jan-2014		0.00	0.00	0.00					
14-Jan-2014		0.00	0.00	0.00					
15-Jan-2014		0.00	0.00	0.00					
16-Jan-2014		0.00	0.00	0.00					
17-Jan-2014		0.00	0.00	0.00					
18-Jan-2014		0.00	0.00	0.00					
Remarks									

Prepared by : Lo wing yue (Surveyor)

(Shaft Grouted Pre-bored H-piles at Block 51)

WW	恆誠建築工程有限公司
Win Wir	Way Construction Company Ltd.

Manitorina Chaels Dto		Trigger Levels				
Monitoring Check Pts.	Alert level	Alarm level	Action level			
Vibrating Monitoring	2mm/s	2.5mm/s	3mm/s			

Project Title:	Central	Police Station	n Conservation	& Revitalization	Projec	et No: WP201		19-Jan-2014	to	1-Feb-2014
POINT		VM14-4	VM15-2	VM51-1						
DATE	PD/(m)	mm/s	mm/s	mm/s						
03-Dec-2012	(Initial)	0.14	0.21	0.3						
19-Jan-2014						Sunday				
20-Jan-2014		0.00	0.00	0.00						
21-Jan-2014		0.00	0.00	0.00						
22-Jan-2014		0.08	0.14	0.21						
23-Jan-2014		0.18	0.20	0.18						
24-Jan-2014		0.23	0.23	0.19						
25-Jan-2014		0.21	0.25	0.28						
26-Jan-2014						Sunday				
27-Jan-2014		0.27	0.28	0.21						
28-Jan-2014		0.24	0.24	0.23						
29-Jan-2014		0.26	0.29	0.28						
30-Jan-2014		Holiday								
31-Jan-2014					Pu	blic Holiday				
1-Feb-2014					Pu	blic Holiday				
Remarks										

Annex M

Records of Vibration Monitoring for Other Construction Works



(Block 14 Structural A&A)								
Manitarina Chash Dts		Trigger Levels						
Monitoring Check Pts.	Alert level	Alarm level	Action level					
Vibration Monitoring	2mm/s	2.5mm/s	3mm/s					
# Vibration at largest span of	5 0	6.0	7.5mm/s					
highest Structural level	5.0mm/s	6.0mm/s						

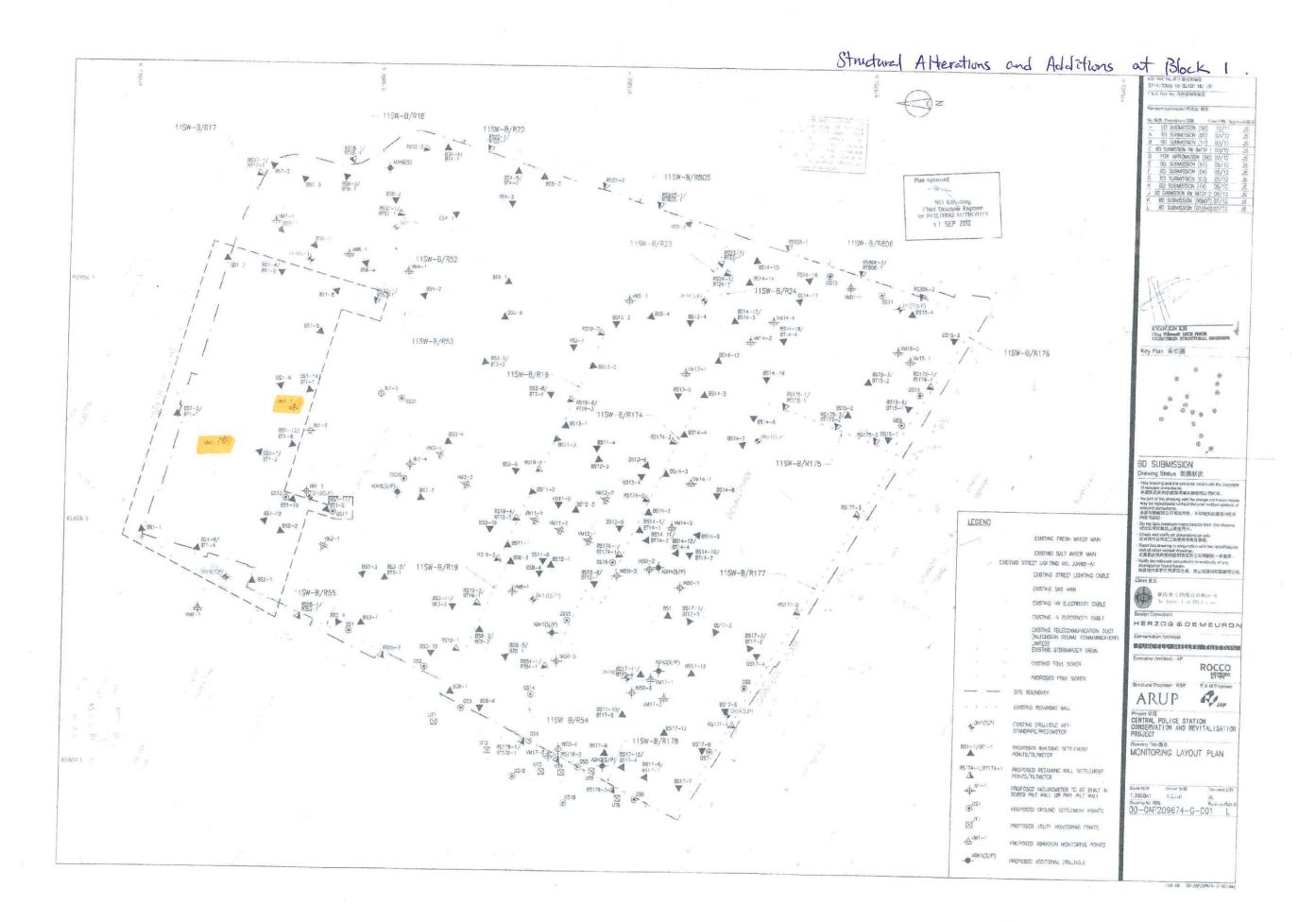
Project Title:	Project Title: Central Police Station Conservation & Revitalization			on Projec	et No: WP201	29-Dec-2013	to	11-Jan-2014	
						ı	1		
POINT		VM14-1#	VM14-2 #	VM14-3	VM14-4				
DATE	PD/(m)	mm/s	mm/s	mm/s	mm/s				
19-Nov-12 (I	nitial)	0.103	0.112	0.147	0.136				
29-Dec-2013						Sunday			
30-Dec-2013		0.00	0.00	0.00	0.00				
31-Dec-2013		0.00	0.00	0.00	0.00				
1-Jan-2014					Pu	blic Holiday			
2-Jan-2014		0.00	0.00	0.00	0.00				
3-Jan-2014		0.00	0.00	0.00	0.00				
4-Jan-2014		0.00	0.00	0.00	0.00				
5-Jan-2014	_		-			Sunday	-		
6-Jan-2014		0.00	0.00	0.00	0.00				
7-Jan-2014		0.00	0.00	0.00	0.00				
8-Jan-2014		0.00	0.00	0.00	0.00				
9-Jan-2014		0.00	0.00	0.00	0.00				
10-Jan-2014		0.00	0.00	0.00	0.00				
11-Jan-2014		0.00	0.00	0.00	0.00				
Remarks									

(Block 14 Structural A&A)								
Monitoring Chaple Dtg		Trigger Levels						
Monitoring Check Pts.	Alert level	Alarm level	Action level					
Vibration Monitoring	2mm/s	2.5mm/s	3mm/s					
# Vibration at largest span of	5.0mm/s	6.0 mm/s	7.5mm/s					
highest Structural level	5.011111/5	0.01111175	7.311111/8					

Project Title: Central Police Station Conservation & Revitalization Project						et No: WP201	12-Jan-2014	to	25-Jan-2014
POINT	1	VM14-1 #	VM14-2 #	VM14-3	VM14-4				
DATE	PD/(m)	mm/s	mm/s	mm/s	mm/s				
19-Nov-12 (l	(nitial)	0.103	0.112	0.147	0.136				
12-Jan-2014						Sunday			
13-Jan-2014		0.00	0.00	0.00	0.00				
14-Jan-2014		0.00	0.00	0.00	0.00				
15-Jan-2014		0.00	0.00	0.00	0.00				
16-Jan-2014		0.00	0.00	0.00	0.00				
17-Jan-2014		0.00	0.00	0.00	0.00				
18-Jan-2014		0.00	0.00	0.00	0.00				
19-Jan-2014						Sunday			
20-Jan-2014		0.00	0.00	0.00	0.00				
21-Jan-2014		0.00	0.00	0.00	0.00				
22-Jan-2014		0.08	0.09	0.11	0.08				
23-Jan-2014		0.12	0.12	0.12	0.18				
24-Jan-2014		0.09	0.17	0.15	0.23				
25-Jan-2014		0.10	0.15	0.18	0.21				
Remarks									

	(Block 14 Str	uctural A&A)			
Manitarina Chaels Dto	Trigger Levels				
Monitoring Check Pts.	Alert level	Alarm level	Action level		
Vibration Monitoring	2mm/s	2.5mm/s	3mm/s		
# Vibration at largest span of	5.0mm/s	6.0 mm/s	7.5mm/s		
highest Structural level	3.011111/8	0.011111/5	7.311111/8		

Project Title:	Central	Police Station	n Conservation	& Revitalizati	on Proje	ct No: WP201		26-Jan-2014	to	8-Feb-2014		
POINT		VM14-1#	VM14-2 #	VM14-3	VM14-4							
DATE	PD/(m)	mm/s	mm/s	mm/s	mm/s							
19-Nov-12 (Initial)		0.103	0.112	0.147	0.136							
26-Jan-2014 Sunday												
27-Jan-2014		0.10	0.18	0.26	0.27							
28-Jan-2014		0.15	0.16	0.26	0.24							
29-Jan-2014		0.18	0.18	0.27	0.26							
30-Jan-2014												
31-Jan-2014												
1-Feb-2014												
2-Feb-2014						Sunday						
3-Feb-2014												
4-Feb-2014		0.19	0.19	0.26	0.23							
5-Feb-2014		0.21	0.21	0.25	0.25							
6-Feb-2014												
7-Feb-2014												
8-Feb-2014												
Remarks												



Structural Additions and Alterations at Block 11 WYNDHAM \$ STREET 22-3/3066/10/BLK11 (HU) (S) F.S.D. Ref No. 消防療機築編號 11SW-B/R18 11SW-B/R17 Shiu King The Centrium Gourt - 11SW-B/R806 11SW-B/R23-11SW-B/R52 GS12 - 11SW-B/R24 BS14-17 CHIONG Kam-yueng lacky Chief Structural Engineer for BUILDING AUTHORITY BS13-3 - 3 OCT 2612 ₩15-2 11SW-B/R53 11SW-B/R176 **Д**VM15−1 BS3-5/ BT3-3 11SW-B/R19 BS1-14/ BT1-7 11SW-8/R174 ₩BS14-6 DH21(S,P) BD SUBMISSION 11SW-B/R175-Drawing Status 製圖狀況 GS20 retevant consultants。 未經有歸解問公司書而同意。不包裝製此區級內任何 次交前投外 LEGEND Do not take measurements directly from 切勿直沒從雪紙上豐度尺寸。 Check and verify all dimensions on site 符有尺寸必須在工地現場按查及審核 EXISTING FRESH WATER MAIN Read this drawing in conjunction with the specification and all other related drawings.
 此匯纸必須與根格投明實及其它有關團級一併閱讀。 IN50-2 -3 — ADH4(S/P) EXISTING STREET LIGHTING NC. 33488-A1 discrepancy found herein, 如發現內容存任何朦朧之處。應立刻通知初聲明問公元 BS2-3 BS3-2/ 11SW-B/R19 EXISTING STREET LIGHTING CABLE 11SW-B/R177 -11SW-B/R55 EXISTING HV ELECTRICITY CABLE EXISTING IN FLECTRICITY CARLE HERZOG & DE MEURON EXISTING TELECOMMUNICATION DUCT (HUTCHISON GLOBAL COMMUNICATIONS LIMITED)
EXISTING STORMWATER DRAIN EXISTING FOUL SEWER ROCCO PROPOSED FOUL SEWER Structural Engineer / RSE E & M Engineer JRP ARUP EXISTING RETAINING WALL Project ঘট CENTRAL POLICE STATION CONSERVATION AND REVITALISATION PROJECT DH1(S,P) 11SW-B/R54 EXISTING DRILLHOLE WITH BS17-13 - 11SW-B/R178 STANDPIPE/PIEZONETER Drawing Title 劉名 BS1-1/BT1-1 MONITORING LAYOUT PLAN RS174-1/RT174-1 PROPOSED RETAINING WALL SETTLEMENT POINTS/TILTMETER PROPOSED INCLINOMETER TO BE BUILT IN BORED PILE WALL OR PIPE PILE WALL 1:300名1 K.C.Lai AL Revision博改版 00-0AP209674-G-001 M PROPOSED GROUND SETTLEMENT POINTS U∏1 ⊠ PROPOSED UTILITY MONITORING POINTS ______VM1−1 PROPOSED VIBRATION MONITORING POINTS ADH1(S/P) PROPOSED ADDITIONAL DRILLHOLE Cod Re : 00-0AP2095/4-G-001.deg



Vibration Monitoring Record (Jan)

	Block 1		Block 2	2 Block 3		Block 4	k 4 Block 6 & 7		Block 9	Bloc	k 11	Block 12		Block 13	Block 15	
Point	VM1-1	VM1-2	VM2-1	VM3-1	VM3-2	VM4-1	VM6-1	VM7-1	VM9-1	VM11-1	VM11-2	VM12-1	VM12-2	VM13-1	VM15-1	VM15-2
Date	mm/s	mm/s	mm/s	mm/s	mm/s	mm/s	mm/s	mm/s	mm/s	mm/s	mm/s	mm/s	mm/s	mm/s	mm/s	mm/s
01-Jan-14	Holiday															
02-Jan-14	0.258	0.113	0.098	0.203	0.268	0.324	0.151	0.151	0.240	0.355	0.308	0.258	0.132	0.182	0.103	0.294
03-Jan-14	0.091	0.121	0.112	0.237	0.147	0.393	0.172	0.429	0.100	0.172	0.102	0.105	0.102	0.160	0.087	0.095
04-Jan-14	0.220	0.310	0.105	0.278	0.196	0.121	0.306	0.166	0.136	0.129	0.147	0.175	0.108	0.224	0.102	0.087
05-Jan-14	Sunday															
06-Jan-14	0.086	0.100	0.086	0.143	0.243	0.174	0.131	0.145	0.114	0.350	0.323	0.251	0.352	0.324	0.136	0.102
07-Jan-14	0.087	0.306	0.147	0.414	0.225	0.164	0.849	0.137	0.194	0.175	0.295	0.164	0.325	0.169	0.246	0.192
08-Jan-14	0.125	0.182	0.125	0.192	0.113	0.102	0.131	0.181	0.137	0.187	0.098	0.091	0.098	0.180	0.086	0.163
09-Jan-14	0.163	0.156	0.091	0.125	0.169	0.402	0.106	0.158	0.205	0.567	0.212	0.106	0.239	0.125	0.163	0.169
10-Jan-14	0.144	0.129	0.128	0.087	0.227	0.136	0.136	0.128	0.184	0.166	0.166	0.111	0.102	0.150	0.757	0.114
11-Jan-14	0.817	0.216	0.091	0.103	0.163	0.270	0.124	0.154	0.169	0.143	0.206	0.097	0.086	0.129	0.086	0.093
12-Jan-14								Sun	ıday							
13-Jan-14	0.098	0.094	0.125	0.095	0.248	0.297	0.160	0.157	0.215	0.588	0.375	0.196	0.249	0.347	0.203	0.217
14-Jan-14	0.113	0.128	0.117	0.091	0.086	0.182	0.351	0.166	0.156	0.151	0.407	0.112	0.119	0.281	0.100	0.117
15-Jan-14	0.097	0.144	0.128	0.113	0.116	0.200	0.169	0.122	0.129	0.266	0.160	0.368	0.351	0.303	0.913	0.741
16-Jan-14	0.191	0.129	0.093	0.086	0.097	0.223	0.200	0.169	0.337	0.162	0.465	0.413	0.308	0.314	0.288	0.719
17-Jan-14	0.163	0.209	0.147	0.182	0.209	0.177	0.196	0.738	0.144	0.094	0.087	0.785	0.849	0.129	1.040	0.407
18-Jan-14	0.132	0.212	0.217	0.093	0.128	0.160	0.214	0.218	0.341	0.485	0.145	0.264	0.468	0.094	0.163	0.178
19-Jan-14								Sun	iday							
20-Jan-14	0.146	0.143	0.117	0.131	0.087	0.249	0.320	0.125	0.145	0.391	0.160	0.276	0.140	0.086	0.139	0.676
21-Jan-14	0.130	0.131	0.217	0.241	0.157	0.166	0.098	0.169	0.509	0.172	0.177	0.174	0.544	0.287	0.202	0.313
22-Jan-14	0.144	0.142	0.178	0.116	0.102	0.122	0.191	0.136	0.132	0.147	0.145	0.249	0.143	0.160	0.091	0.087
23-Jan-14	0.108	0.137	0.098	0.121	0.137	0.108	0.166	0.172	0.166	0.234	0.164	0.105	0.137	0.166	0.241	0.145
24-Jan-14	0.091	0.174	0.093	0.117	0.086	0.151	0.187	0.143	0.704	0.208	0.132	0.087	0.087	0.144	0.171	0.137
25-Jan-14	0.128	0.129	0.208	0.097	0.223	0.355	0.150	0.262	0.169	0.091	0.102	0.086	0.102	0.093	0.091	0.086
26-Jan-14								Sun	day							
27-Jan-14	0.404	0.116	0.143	0.579	0.414	0.174	0.160	0.145	0.102	0.169	0.160	0.823	0.137	0.113	0.332	0.111
28-Jan-14	0.197	0.140	0.272	0.160	0.100	0.217	0.259	0.196	0.091	0.175	0.355	0.157	0.848	0.106	0.872	0.926
29-Jan-14	0.092	0.081	0.097	0.081	0.124	0.194	0.159	0.182	0.208	0.182	0.122	0.116	0.102	0.153	0.137	0.137
30-Jan-14	_	Site Closed														
31-Jan-14		Holiday														